

EL PASO COUNTY, TEXAS Funds and Fees of Offices Report For the Fiscal Year Ended September 30, 2020

TABLE OF CONTENTS

<u>Pa</u>	ge No.
Letter of Transmittal	1
Funds and Fees Collections - Comparative Summary	3
Total Funds and Fees Collections	4
34 th District Court	5
41st District Court	6
65 th District Court	7
120 th District Court	8
168 th District Court	9
171st District Court	. 10
205 th District Court	. 11
210 th District Court	12
243 rd District Court	13
327 th District Court	14
346 th District Court	15
346 th Veterans Treatment Court	.16
383 rd District Court	17
384 th District Court	18
388 th District Court	19
409 th District Court	20
448 th District Court	21
Criminal District Court No. 1	22

EL PASO COUNTY, TEXAS Funds and Fees of Offices Report For the Fiscal Year Ended September 30, 2020

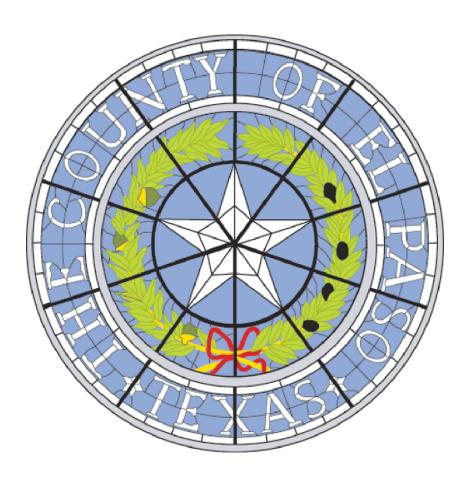
TABLE OF CONTENTS

	Page No.
County Court at Law No. 1	28
County Court at Law No. 2	29
County Court at Law No. 3	30
County Court at Law No. 4	31
County Court at Law No. 5	32
County Court at Law No. 6	33
County Court at Law No. 7	34
County Criminal Court No. 1	37
County Criminal Court No. 2	38
County Criminal Court No. 3	39
County Criminal Court No. 4	40
Jury Duty Court	42
Probate Court 1	44
Probate Court 2	45
County Mental Health Court No. 1	47
County Mental Health Court No. 2	48
County Attorney	50
County Clerk	53
County Clerk – Miscellaneous Fees	57
Financial Recovery Division	59

EL PASO COUNTY, TEXAS Funds and Fees of Offices Report For the Fiscal Year Ended September 30, 2020

TABLE OF CONTENTS

$\underline{\mathbf{Pa}}$	ige No
County Sheriff	.62
County Tax Assessor-Collector	65
District Clerk	70
District Clerk-Miscellaneous Fees	.73
Domestic Relations Office	.75
El Paso County Community Supervision and Corrections Department (EPC CSCD)	77
Constables-All Precincts	.80
Justice of the Peace All Precincts	.83
Justice of the Peace - Precinct No. 1	.86
Justice of the Peace - Precinct No. 2	87
Justice of the Peace-Precinct No. 3	.88
Justice of the Peace - Precinct No. 4	.89
Justice of the Peace - Precinct No. 5	.90
Justice of the Peace - Precinct No. 6-1	.91
Justice of the Peace - Precinct No. 6-2	.92
Justice of the Peace - Precinct No. 7	93





EDWARD A. DION, CPA COUNTY AUDITOR edion@epcounty.com www.epcounty.com/auditor

County Administrative Offices 800 East Overland Street, Rm. 406 El Paso, Texas 79901-2407 (915) 546-2040 (915) 546-8172 FAX

04-03 April 12, 2021

The Honorable District Judges, County Court at Law Judges, County Probate Judges and Commissioners Court Members

Dear Honorable Judges and Commissioners Court Members:

The Funds and Fees of Offices Report for the County of El Paso for the fiscal year ended September 30, 2020, is submitted herewith. This report is required by *Texas Local Government Code*, §114.025. We believe the information contained within this report represents all of the financial activity on a cash basis of accounting for various County offices and is reliable in all material aspects.

This report is intended to provide a thorough overview of the various funds and fees collected by the County during the fiscal year ended September 30, 2020. The following pages detail total collections by department and assessments by court.

Overall the funds and fees collections comparative summary reflect an average increase of 2.12% in collections throughout the various County departments compared to previous year collections. A majority of the collecting departments showed decreases in collections. Increases and decreases greater than \$100,000 are as follows:

•	County Tax Assessor-Collector	\$18,756,171 increase
•	120 th District Court 383 rd District Court County Court at Law No. 1 County Court at Law No. 7 Jury Duty Court Financial Recovery Division County Sheriff District Clerk District Clerk Miscellaneous Fees Domestic Relations Office EPC CSCD	\$127,792 decrease \$277,593 decrease \$135,545 decrease \$139,358 decrease \$164,653 decrease \$552,976 decrease \$2,354,582 decrease \$1,124,899 decrease \$402,301 decrease \$124,979 decrease \$692,666 decrease
•	Constables – All Precincts Justice of the Peace, Precinct No. 1 Justice of the Peace, Precinct No. 2 Justice of the Peace, Precinct No. 3 Justice of the Peace, Precinct No. 4 Justice of the Peace, Precinct No. 5 Justice of the Peace, Precinct No. 6-1 Justice of the Peace, Precinct No. 6-2 Justice of the Peace, Precinct No. 7	\$549,626 decrease \$226,809 decrease \$270,982 decrease \$186,813 decrease \$237,247 decrease \$209,031 decrease \$183,495 decrease \$388,172 decrease \$227,723 decrease

The Honorable District Judges, County Court at Law Judges, County Probate Judges and Commissioners Court Members
April 12, 2021
Page 2

The increase of 4.99% in the County Tax Assessor collections is attributable to a 13.09% increase in Ad Valorem Taxes resulting from housing growth and an increase of property values. This increase was offset by decreases of 18.85%, 4.47%, and 1.78% in Hotel Occupancy Tax, Vehicle Registrations, and Vehicle Sales Tax collections, respectively, compared to last fiscal year.

The decreases in collections for all other offices are primarily due to COVID-19 closures and restrictions. The most significant effect on County Sheriff collections is reflected in the decrease in federal inmate population thus decreasing federal collections in the amount of 10.70%. The most significant effect on the District Clerk collections is shown by a decrease in Fines and Court Costs of 15.33%.

These departments will be monitored and analyzed during the current fiscal year and assistance, if needed, will be offered to review policies and procedures and make recommendations to help increase efficiency.

My sincere thanks go to the County officials and employees who contributed support and leadership in conducting the financial affairs of the County in a responsible and professional manner.

Very truly yours,

Edward A. Dion County Auditor

Sdward akin

EAD:BF:CM:ya

County of El Paso, Texas Funds and Fees Collections - Comparative Summary Fiscal Years 2016 Through 2020

				% Increase/			
Department	2020	2019	Difference	Decrease	2018	2017	2016
34th District Court	\$127,331	\$168,998	(\$41,667)	-24.66%	\$198,776	\$220,598	\$155,952
41st District Court	243,348	264,935	(21,587)	-8.15%	205,985	250,704	249,582
65th District Court	74,265	103,886	(29,621)		87,243	76,866	171,950
120th District Court	200,604	328,396	(127,792)	-38.91%	229,793	191,395	211,360
168th District Court	177,845	196,332	(18,487)		198,681	219,822	192,672
171st District Court	212,235	228,353	(16,118)	-7.06%	211,371	212,387	234,116
205th District Court	125,567	151,794	(26,227)	-17.28%	175,523	153,003	199,929
210th District Court	127,068	184,074	(57,006)	-30.97%	176,557	170,495	208,330
243rd District Court	151,623	143,437	8,186	5.71%	137,238	115,762	124,989
327th District Court	507,719	505,292	2,427	0.48%	435,969	333,726	337,057
346th District Court	168,574	204,095	(35,521)	-17.40%	206,059	212,471	199,054
346th Veterans Treatment Court	9,111	16,331	(7,220)	-44.21%	25,514	18,347	8,881
383rd District Court	996,049	1,273,642	(277,593)		1,167,632	1,459,875	1,218,224
384th District Court	166,327	196,035	(29,708)	-15.15%	173,597	200,048	185,947
388th District Court	441,506	499,830	(58,324)		804,324	803,255	813,677
409th District Court	193,768	238,643	(44,875)		224,446	194,775	208,643
448th District Court	111,823	139,895	(28,072)		137,491	130,627	133,109
Criminal District Court No. 1	291,814	277,509	14,305	5.15%	347,379	287,118	344,720
County Court at Law No. 1	160,989	296,534	(135,545)		330,493	519,950	544,873
County Court at Law No. 2	258,866	277,024	(18,158)		264,412	294,450	339,214
County Court at Law No. 3	179,162	218,782	(39,620)		151,621	154,259	164,611
County Court at Law No. 4	158,345	215,220	(56,875)		231,226	308,539	317,834
County Court at Law No. 5	417,846	426,382	(8,536)		293,324	316,820	368,754
County Court at Law No. 6	478,648	434,233	44,415	10.23%	276,364	181,193	189,676
County Court at Law No. 7	182,893	322,251	(139,358)		368,051	390,735	400,077
County Criminal Court No. 1	129,204	194,494	(65,290)		185,450	253,883	286,412
County Criminal Court No. 1 County Criminal Court No. 2	204,029	256,922	(52,893)		295,225	292,227	359,406
County Criminal Court No. 2 County Criminal Court No. 3	170,562	250,322	(79,692)		246,801	255,461	312,697
County Criminal Court No. 4	167,510	237,596	(70,086)		208,927	264,396	254,384
Jury Duty Court	102,695	267,348	(164,653)		272,521	227,872	399,650
Probate Court No. 1	316,634	319,941	(3,307)		373,820	349,097	385,593
Probate Court No. 2	333,289	343,534	(10,245)		369,754	341,949	386,870
	110,294	127,020			71,635	96,992	88,969
County Mental Health Court No. 1	23,277	57,004	(16,726)		57,752	47,362	45,740
County Mental Health Court No. 2			(33,727)				
County Attorney	120,242	162,426	(42,184)		196,183	213,435	253,005
County Clerk	10,375,791	10,341,727	34,064	0.33%	7,886,972	7,751,004	7,607,070
County Clerk Miscellaneous Fees	92,914	113,888	(20,974)		62,437 2,369,827	66,519	59,183
Financial Recovery Division	1,906,987	2,459,963	(552,976)			2,831,647	3,139,500
County Sheriff	19,893,384	22,247,967	(2,354,583)		24,184,716	23,668,894	23,156,787
County Tax Assessor-Collector	394,958,610	376,202,439	18,756,171	4.99%	356,047,126	349,107,042	346,412,089
District Clerk	4,635,474	5,760,373	(1,124,899)		5,883,359	5,826,611	5,909,006
District Clerk Miscellaneous Fees	568,432	970,733	(402,301)		906,278	912,628	799,705
Domestic Relations Office	868,835	993,814	(124,979)	-12.58%	934,846	828,200	881,792
El Paso County Community							
Supervision and Corrections (EPC CSCD)	3,112,600	3,805,266	(692,666)		3,899,765	3,926,174	4,010,549
Constables - All Precincts	926,146	1,475,772	(549,626)		1,452,281	1,490,563	1,315,460
Justice of the Peace, Precinct No. 1	290,368	517,177	(226,809)		465,065	464,740	360,079
Justice of the Peace, Precinct No. 2	420,640	691,622	(270,982)		696,080	826,338	824,370
Justice of the Peace, Precinct No. 3	342,919	529,731	(186,812)		737,692	747,498	730,142
Justice of the Peace, Precinct No. 4	618,901	856,148	(237,247)		707,952	696,517	644,991
Justice of the Peace, Precinct No. 5	409,348	618,379	(209,031)		675,932	636,674	553,302
Justice of the Peace, Precinct No. 6-1	947,237	1,130,732	(183,495)	-16.23%	1,500,368	1,673,543	1,844,540
Justice of the Peace, Precinct No. 6-2	923,046	1,311,218	(388,172)		1,241,253	1,240,178	1,359,581
Justice of the Peace, Precinct No. 7	631,734	859,457	(227,723)	-26.50%	840,246	1,040,252	865,876
	\$449,764,428	\$440,414,848	\$9,349,580	2.12%	\$419,829,333	\$413,494,916	\$410,769,979

Note: These comparative summary amounts include collections made by other offices and funds remitted to the State.

For actual collections see total collection on next page.

County of El Paso, Texas Funds and Fees Collections Fiscal Year Ended September 30, 2020

Collections

	on
Department	Assessments
34th District Court	\$127,331
41st District Court	243,348
65th District Court	74,265
120th District Court	200,604
168th District Court	177,845
171st District Court	212,235
205th District Court	125,567
210th District Court	127,068
243rd District Court	151,623
327th District Court	507,719
346th District Court	168,574
346th Veterans Treatment Court	9,111
383rd District Court	996,049
384th District Court	166,327
388th District Court	441,506
409th District Court	193,768
448th District Court	111,823
Criminal District Court No. 1	291,814
County Court at Law No. 1	160,989
County Court at Law No. 2	258,866
County Court at Law No. 3	179,162
County Court at Law No. 4	158,345
County Court at Law No. 5	417,846
County Court at Law No. 6	478,648
County Court at Law No. 7	182,893
County Criminal Court No. 1	129,204
County Criminal Court No. 2	204,029
County Criminal Court No. 3	170,562
County Criminal Court No. 4	167,510
Jury Duty Court	102,695
Probate Court No. 1	316,634
Probate Court No. 2	333,289
County Mental Health Court No. 1	110,294
County Mental Health Court No. 2	23,277
District Clerk Miscellaneous Fees	568,432
County Clerk Miscellaneous Fees	92,914

County Clerk Miscenaneous rees	92,914				
Total collections on assessments	\$8,382,166	Court Costs Collections	All Other Collections	Interest Earned	Total Collections
County Attorney (1)			\$84,642		\$84,642
County Clerk		\$1,660,830	8,710,991	\$3,970	10,375,791
Financial Recovery Division		1,906,987	0		1,906,987
County Sheriff			19,311,832	5,950	19,317,782
County Tax Assessor-Collector			394,917,048	41,562	394,958,610
District Clerk		4,635,474	0		4,635,474
Domestic Relations Office(2)			749,212		749,212
El Paso Community					
Supervision and Corrections(3)		174,905	2,937,695		3,112,600
Constables - All Precincts(4)		598,594	11,898		610,492
Justice of the Peace, Precinct No. 1 (5)		213,800			213,800
Justice of the Peace, Precinct No. 2 (5)		313,049			313,049
Justice of the Peace, Precinct No. 3 (5)		272,906			272,906
Justice of the Peace, Precinct No. 4 (5)		507,988			507,988
Justice of the Peace, Precinct No. 5 (5)		322,375			322,375
Justice of the Peace, Precinct No. 6-1 (5)		889,142			889,142
Justice of the Peace, Precinct No. 6-2 (5)		880,729			880,729
Justice of the Peace, Precinct No. 7 (5)	-	585,610			585,610
Total collections		\$12,962,389	\$426,723,318	\$51,482	\$439,737,189

- Notes:

 (1) Summary totals exclude collections by other County offices for bond forfeitures.

 (2) Summary totals exclude collections by District Clerk.

 (3) Summary totals exclude collections for the Sheriff's Office.

 (4) Summary totals exclude collections for criminal collections other than constable fees.

 (5) Summary totals exclude constable fees.

County of El Paso, Texas 34th District Court Judge William E. Moody October 1, 2019 through September 30, 2020

Fines and Costs

Criminal Collections:

By Financial Recovery Division and		County	State	
EPC CSCD:		Court	Court	
_	Fines	Costs	Costs	Totals
October	\$2,817	\$700	\$1,139	\$4,656
November	4,392	770	1,199	6,361
December	2,685	629	821	4,135
January	3,814	647	1,157	5,618
February	2,962	770	1,292	5,024
March	3,932	426	714	5,072
April	2,031	399	552	2,982
May	2,509	399	581	3,489
June	4,770	455	1,035	6,260
July	2,119	558	573	3,250
August	2,445	393	633	3,471
September	3,321	305	464	4,090
Total Criminal Collections	37,797	6,451	10,160	54,408

Civil Collections:

October		4,600	2,459	7,059
November		3,460	2,361	5,821
December		2,477	1,433	3,910
January		3,149	2,317	5,466
February		3,357	2,130	5,487
March		4,575	2,857	7,432
April		4,464	1,403	5,867
May		3,594	2,442	6,036
June		2,517	1,749	4,266
July		7,241	1,988	9,229
August		4,453	3,197	7,650
September		2,712	1,988	4,700
	_			
Total Civil Collections		46,599	26,324	72,923
Total Collections	\$37,797	\$53,050	\$36,484	\$127,331

County of El Paso, Texas 41st District Court Judge Annabell Perez October 1, 2019 through September 30, 2020

Fines and Costs

Criminal Collections:

	County	State	
	Court	Court	
Fines	Costs	Costs	Totals
\$5 1 <i>6</i> 7	\$1.619	\$2 312	\$9,098
•	· ·	•	8,804
6,883	1,291	2,191	10,365
5,912	1,001	1,373	8,286
6,586	1,241	1,980	9,807
6,976	1,209	1,869	10,054
3,940	1,067	1,559	6,566
7,129	740	988	8,857
6,333	738	1,244	8,315
6,970	831	1,630	9,431
8,259	765	1,197	10,221
7,825	1,025	971	9,821
77,473	12,672	19,480	109,625
	\$5,167 5,493 6,883 5,912 6,586 6,976 3,940 7,129 6,333 6,970 8,259 7,825	Fines Court Costs \$5,167 \$1,619 5,493 1,145 6,883 1,291 5,912 1,001 6,586 1,241 6,976 1,209 3,940 1,067 7,129 740 6,333 738 6,970 831 8,259 765 7,825 1,025	Fines Court Costs Court Costs \$5,167 \$1,619 \$2,312 5,493 1,145 2,166 6,883 1,291 2,191 5,912 1,001 1,373 6,586 1,241 1,980 6,976 1,209 1,869 3,940 1,067 1,559 7,129 740 988 6,333 738 1,244 6,970 831 1,630 8,259 765 1,197 7,825 1,025 971

Civil Collections:

October		4,344	2,906	7,250
November		4,761	3,023	7,784
December		7,334	3,244	10,578
January		4,480	2,833	7,313
February		39,132	3,347	42,479
March		2,831	2,175	5,006
April		3,416	2,414	5,830
May		4,518	3,270	7,788
June		4,656	2,362	7,018
July		3,858	2,788	6,646
August		3,817	3,048	6,865
September		16,572	2,594	19,166
Total Civil Collections		99,719	34,004	133,723
Total Collections	\$77,473	\$112,391	\$53,484	\$243,348

County of El Paso, Texas 65th District Court Judge Yahara Lisa Gutierrez October 1, 2019 through September 30, 2020

Fines and Costs

County

State

Criminal Collections:

By Financial Recovery Division and

EPC CSCD:		~	~	
EI C CSCD.		Court	Court	
_	Fines	Costs	Costs	Totals
October				
November				
December				
January				
February				
March				
April				
May				
June				
July				
August				
September				
_				
Total Criminal Collections				
_				
Civil Collections:				
		\$7,999	\$2,940	\$10,939
By District Clerk:		\$7,999 4,145	\$2,940 1,676	
By District Clerk: October		•		5,821
October November		4,145	1,676	5,821 3,226
By District Clerk: October November December		4,145 2,466	1,676 760	5,821 3,226 8,266
By District Clerk: October November December January		4,145 2,466 5,986	1,676 760 2,280	5,821 3,226 8,266 \$8,589
October November December January February		4,145 2,466 5,986 6,122	1,676 760 2,280 2,467	5,821 3,226 8,266 \$8,589 5,648
October November December January February March		4,145 2,466 5,986 6,122 3,808	1,676 760 2,280 2,467 1,840	5,821 3,226 8,266 \$8,589 5,648 5,417
October November December January February March April		4,145 2,466 5,986 6,122 3,808 4,190	1,676 760 2,280 2,467 1,840 1,227	5,821 3,226 8,266 \$8,589 5,648 5,417 4,318
y District Clerk: October November December January February March April May		4,145 2,466 5,986 6,122 3,808 4,190 3,110	1,676 760 2,280 2,467 1,840 1,227 1,208	5,821 3,226 8,266 \$8,589 5,648 5,417 4,318 5,292
October November December January February March April May June		4,145 2,466 5,986 6,122 3,808 4,190 3,110 3,828	1,676 760 2,280 2,467 1,840 1,227 1,208 1,464	5,821 3,226 8,266 \$8,589 5,648 5,417 4,318 5,292 6,083
y District Clerk: October November December January February March April May June July		4,145 2,466 5,986 6,122 3,808 4,190 3,110 3,828 4,196	1,676 760 2,280 2,467 1,840 1,227 1,208 1,464 1,887	5,821 3,226 8,266 \$8,589 5,648 5,417 4,318 5,292 6,083 6,042
October November December January February March April May June July August		4,145 2,466 5,986 6,122 3,808 4,190 3,110 3,828 4,196 4,071	1,676 760 2,280 2,467 1,840 1,227 1,208 1,464 1,887 1,971	\$10,939 5,821 3,226 8,266 \$8,589 5,648 5,417 4,318 5,292 6,083 6,042 4,624

County of El Paso, Texas 120th District Court Judge Maria Salas-Mendoza October 1, 2019 through September 30, 2020

Fines and Costs

Criminal Collections:

By Financial Recovery Division and		County	State	
EPC CSCD:		Court	Court	
_	Fines	Costs	Costs	Totals
October	\$5,295	\$1,451	\$1,616	\$8,362
November	6,115	1,069	1,717	8,901
December	6,707	968	1,434	9,109
January	3,737	853	1,393	5,983
February	4,422	1,235	1,723	7,380
March	7,685	1,282	2,213	11,180
April	2,746	262	310	3,318
May	6,015	523	616	7,154
June	7,221	917	1,529	9,667
July	5,910	1,461	1,972	9,343
August	2,104	745	1,261	4,110
September	2,795	724	910	4,429
Total Criminal Collections	60,752	11,490	16,694	88,936

Civil Collections:

October		3,778	2,833	6,611
November		5,451	3,688	9,139
December		5,618	3,723	9,341
January		4,905	2,659	7,564
February		17,110	3,353	20,463
March		5,911	3,566	9,477
April		3,337	2,390	5,727
May		5,873	3,583	9,456
June		5,173	2,272	7,445
July		7,921	3,252	11,173
August		4,262	3,100	7,362
September		4,765	3,145	7,910
				_
Total Civil Collections		74,104	37,564	111,668
Total Collections	\$60,752	\$85,594	\$54,258	\$200,604

County of El Paso, Texas 168th District Court Judge Marcos Lizarraga October 1, 2019 through September 30, 2020

Fines and Costs

Criminal Collections:

By Financial Recovery Division and		County	State	
EPC CSCD:		Court	Court	
_	Fines	Costs	Costs	Totals
October	\$2,566	\$1,539	\$2,440	\$6,545
November	1,676	856	1,505	4,037
December	2,209	976	1,837	5,022
January	5,482	1,474	2,381	9,337
February	4,467	1,318	1,480	7,265
March	5,341	1,920	2,364	9,625
April	1,706	859	1,108	3,673
May	4,271	864	1,573	6,708
June	4,244	827	1,400	6,471
July	7,830	739	906	9,475
August	3,681	590	1,160	5,431
September	2,719	309	536	3,564
Total Criminal Collections	46,192	12,271	18,690	77,153

Civil Collections:

October		4,058	2,882	6,940
November		5,493	3,266	8,759
December		4,948	3,180	8,128
January		7,017	3,266	10,283
February		12,670	3,907	16,577
March		4,717	3,169	7,886
April		4,047	2,459	6,506
May		3,800	2,549	6,349
June		3,964	2,317	6,281
July		5,538	3,543	9,081
August		4,088	2,840	6,928
September		4,106	2,868	6,974
Total Civil Collections		64,446	36,246	100,692
Total Collections	\$46,192	\$76,717	\$54,936	\$177,845

County of El Paso, Texas 171st District Court Judge Bonnie Rangel October 1, 2019 through September 30, 2020

Fines and Costs

Criminal Collections:

By Financial Recovery Division and		County	State	
EPC CSCD:		Court	Court	
_	Fines	Costs	Costs	Totals
October	\$2,954	\$1,120	\$1,993	\$6,067
November	3,293	1,266	1,789	6,348
December	3,506	1,150	1,883	6,539
January	4,070	1,437	1,914	7,421
February	5,108	865	1,398	7,371
March	4,137	2,181	3,419	9,737
April	5,287	1,595	2,400	9,282
May	3,534	933	1,386	5,853
June	2,267	1,086	1,674	5,027
July	6,920	1,472	2,175	10,567
August	4,193	1,281	2,110	7,584
September	2,505	1,122	1,695	5,322
Total Criminal Collections	47,774	15,508	23,836	87,118

Civil Collections:

October		7,599	2,317	9,916
November		6,042	3,640	9,682
December		4,779	2,816	7,595
January		4,502	2,885	7,387
February		4,583	3,027	7,610
March		4,334	3,180	7,514
April		5,671	2,414	8,085
May		3,910	2,840	6,750
June		8,784	2,175	10,959
July		4,171	2,982	7,153
August		24,383	2,913	27,296
September		12,330	2,840	15,170
Total Civil Collections		91,088	34,029	125,117
Total Collections	\$47,774	\$106,596	\$57,865	\$212,235

County of El Paso, Texas 205th District Court Judge Francisco X. Dominguez October 1, 2019 through September 30, 2020

Fines and Costs

Criminal Collections:

By Financial Recovery Division and		County	State	
EPC CSCD:		Court	Court	
	Fines	Costs	Costs	Totals
October	\$2,826	\$543	\$807	\$4,176
November	3,004	731	1,065	4,800
December	1,569	448	837	2,854
January	1,870	774	1,245	3,889
February	2,994	792	1,074	4,860
March	4,596	622	921	6,139
April	2,460	755	1,015	4,230
May	1,995	315	419	2,729
June	906	439	577	1,922
July	2,771	477	719	3,967
August	2,119	1,219	1,615	4,953
September	2,184	465	745	3,394
Total Criminal Collections	29,294	7,580	11,039	47,913

Civil Collections:

October		3,586	2,033	5,619
November		3,831	2,459	6,290
December		5,871	3,027	8,898
January		4,155	2,362	6,517
February		3,501	2,601	6,102
March		5,197	3,879	9,076
April		3,465	2,248	5,713
May		3,222	2,272	5,494
June		2,515	1,822	4,337
July		3,886	2,975	6,861
August		3,924	2,698	6,622
September		3,569	2,556	6,125
Total Civil Collections		46,722	30,932	77,654
Total Collections	\$29,294	\$54,302	\$41,971	\$125,567

County of El Paso, Texas 210th District Court Judge Alyssa Perez October 1, 2019 through September 30, 2020

Fines and Costs

Criminal Collections:

By Financial Recovery Division and EPC CSCD:		County Court	State Court	
EFC CSCD.	Fines	Costs	Costs	Totals
_	Tilles	Costs	Cosis	Totals
October	\$4,219	\$731	\$1,641	\$6,591
November	2,983	546	1,177	4,706
December	1,322	463	1,093	2,878
January	3,766	559	1,418	5,743
February	2,563	602	1,312	4,477
March	1,101	395	820	2,316
April	2,771	352	703	3,826
May	2,755	427	734	3,916
June	2,951	653	1,044	4,648
July	2,111	552	1,084	3,747
August	1,407	403	1,292	3,102
September	2,336	391	1,152	3,879
Total Criminal Collections	30,285	6,074	13,470	49,829

Civil Collections:

October		2,875	1,787	4,662
November		4,917	2,788	7,705
December		4,065	2,078	6,143
January		4,149	3,020	7,169
February		5,481	3,592	9,073
March		3,428	2,452	5,880
April		4,083	2,639	6,722
May		3,677	2,629	6,306
June		2,701	1,520	4,221
July		4,704	3,027	7,731
August		4,257	3,124	7,381
September		2,504	1,742	4,246
Total Civil Collections		46,841	30,398	77,239
Total Collections	\$30,285	\$52,915	\$43,868	\$127,068

County of El Paso, Texas 243rd District Court Judge Selena Solis October 1, 2019 through September 30, 2020

Fines and Costs

Criminal Collections:

By Financial Recovery Division and		County	State	
EPC CSCD:		Court	Court	
	Fines	Costs	Costs	Totals
October	\$554	\$176	\$345	\$1,075
November	218	115	46	379
December	555	105	220	880
January	377	52	56	485
February	324	204	199	727
March	377	4	23	404
April	375	(46)		329
May	555	4	40	599
June	554	68	115	737
July	877	316	515	1,708
August	377	2	5	384
September	377	4	23	404
Total Criminal Collections	5,520	1,004	1,587	8,111

Civil Collections:

October		5,443	3,063	8,506
November		15,459	4,775	20,234
December		5,979	2,775	8,754
January		9,362	3,212	12,574
February		5,336	3,611	8,947
March		6,687	4,238	10,925
April		5,861	2,654	8,515
May		24,147	2,365	26,512
June		4,533	2,062	6,595
July		4,193	2,760	6,953
August		7,071	4,548	11,619
September		7,991	5,387	13,378
				_
Total Civil Collections	-	102,062	41,450	143,512
T + 1 G 11 + 1	47.50 0	#102.066	0.42.02	0151 (00
Total Collections	\$5,520	\$103,066	\$43,037	\$151,623

County of El Paso, Texas 327th District Court Judge Linda Y. Chew October 1, 2019 through September 30, 2020

Fines and Costs

Criminal Collections:

By Financial Recovery Division and EPC CSCD:		County Court	State Court	
	Fines	Costs	Costs	Totals
October				
November			\$5	\$5
December				
January			5	5
February			10	10
March				
April				
May			10	10
June			5	5
July			5	5
August			5	5
September			5	5
Total Criminal Collections			50	50

Civil Collections:

October	\$27,827	11,334	39,161
November	24,135	9,107	33,242
December	15,853	8,381	24,234
January	24,218	11,774	35,992
February	31,586	14,113	45,699
March	27,990	12,257	40,247
April	12,559	6,450	19,009
May	16,702	9,430	26,132
June	30,542	10,429	40,971
July	23,113	11,302	34,415
August	42,253	24,626	66,879
September	64,439	37,249	101,688
Total Civil Collections	341,217	166,452	507,669
Total Collections	\$341,217	\$166,502	\$507,719

County of El Paso, Texas 346th District Court Judge Angie Juarez Barill October 1, 2019 through September 30, 2020

Fines and Costs

Criminal Collections:

By Financial Recovery Division and		County	State	
EPC CSCD:		Court	Court	
	Fines	Costs	Costs	Totals
October	\$3,849	\$970	\$1,738	\$6,557
November	2,041	875	1,482	4,398
December	2,109	1,056	1,807	4,972
January	2,589	1,595	2,386	6,570
February	7,107	2,449	3,905	13,461
March	3,211	1,021	1,759	5,991
April	1,654	1,089	1,399	4,142
May	3,317	638	883	4,838
June	3,423	2,869	1,327	7,619
July	4,426	724	1,388	6,538
August	3,034	2,807	1,449	7,290
September	2,759	907	1,139	4,805
Total Criminal Collections	39,519	17,000	20,662	77,181

Civil Collections:

October		3,312	2,220	5,532
November		4,123	2,033	6,156
December		5,984	2,841	8,825
January		4,336	2,638	6,974
February		4,276	2,784	7,060
March		3,016	2,313	5,329
April		2,279	1,704	3,983
May		3,954	2,414	6,368
June		22,716	1,500	24,216
July		2,830	2,186	5,016
August		3,655	2,414	6,069
September		3,451	2,414	5,865
Total Civil Collections		63,932	27,461	91,393
Total Collections	\$39,519	\$80,932	\$48,123	\$168,574

County of El Paso, Texas 346th Veterans Treatment Court Judge Angie Barill October 1, 2019 through September 30, 2020

Fines and Costs

Criminal Collections:

By Financial Recovery Division and EPC CSCD:		County Court	State Court	
	Fines	Costs	Costs	Totals
October	\$85	\$192	\$771	\$1,048
November	18	27	595	640
December	300	89	277	666
January	23	15	287	325
February		40	280	320
March		32	286	318
April		17	44	61
May	400	279	1,035	1,714
June	8	183	300	491
July	518	26	648	1,192
August		199	1,096	1,295
September	82	243	716	1,041
Total Criminal Collections	1,434	1,342	6,335	9,111

Civil Collections:

By District Clerk:				
October				
November				
December				
January				
February				
March				
April				
May				
June				
July				
August				
September				
Total Civil Collections				
Total Collections	\$1,434	\$1,342	\$6,335	\$9,111

County of El Paso, Texas 383rd District Court Judge Mike Herrera October 1, 2019 through September 30, 2020

Fines and Costs

By Financial Recovery Division and EPC CSCD:	Fines	County Court Costs	State Court Costs	Totals
October				
November				
December				
January				
February				
March				
April				
May				
June				
July				
August				
September				
Civil Collections: By District Clerk:				
•				
October		\$93,999	\$25,194	\$119,193
November		61,813	22,326	84,139
December		49,149	23,982	73,131
January		93,985	29,585	123,570
February		70,369	26,852	97,221
March		53,524	27,059	80,583
April		57,812	16,473	74,285
May		47,821	16,358	64,179
June		49,696	26,023	75,719
July		39,516	22,786	62,302
August		49,548	23,730	73,278
September		45,655	22,794	68,449
Total Civil Collections		712,887	283,162	996,049
Total Collections		\$712,887	\$283,162	\$996,049

County of El Paso, Texas 384th District Court Judge Patrick M. Garcia October 1, 2019 through September 30, 2020

Fines and Costs

Criminal Collections:

By Financial Recovery Division and		County	State	
EPC CSCD:		Court	Court	
<u> </u>	Fines	Costs	Costs	Totals
October	\$4,881	\$898	\$1,512	\$7,291
November	6,876	824	1,288	8,988
December	4,221	667	897	5,785
January	5,445	1,196	1,887	8,528
February	8,142	1,978	1,473	11,593
March	4,494	539	802	5,835
April	4,159	386	713	5,258
May	3,770	618	1,108	5,496
June	6,827	1,033	1,981	9,841
July	5,784	502	915	7,201
August	3,389	508	664	4,561
September	5,997	431	540	6,968
Total Criminal Collections	63,985	9,580	13,780	87,345

Civil Collections:

October		3,327	2,459	5,786
November		5,909	2,930	8,839
December		3,859	2,459	6,318
January		3,002	2,310	5,312
February		3,887	2,601	6,488
March		5,787	2,930	8,717
April		4,942	2,272	7,214
May		4,635	2,982	7,617
June		2,562	1,652	4,214
July		4,063	3,124	7,187
August		3,354	2,556	5,910
September		3,018	2,362	5,380
Total Civil Collections		48,345	30,637	78,982
Total Collections	\$63,985	\$57,925	\$44,417	\$166,327

County of El Paso, Texas 388th District Court Judge Laura Strathmann October 1, 2019 through September 30, 2020

Fines and Costs

By Financial Recovery Division and EPC CSCD:	Fines	County Court Costs	State Court Costs	Totals
October				
November				
December				
January				
February				
March				
April				
May				
June				
July				
August				
September				
Civil Collections: By District Clerk:				
October		\$27,572	\$14,164	\$41,736
November		20,395	12,135	\$32,530
December		18,192	11,032	29,224
January		27,558	15,143	42,701
February	\$500	21,907	12,203	34,610
March		26,837	16,451	43,288
April		17,775	9,697	27,472
May		21,912	11,866	33,778
June		24,310	14,895	39,205
July		27,469	16,697	44,166
August		24,765	14,305	39,070
September		21,359	12,367	33,726
Total Civil Collections	500	280,051	160,955	441,506
Total Collections	\$500	\$280,051	\$160,955	\$441,506

County of El Paso, Texas 409th District Court Judge Sam Medrano October 1, 2019 through September 30, 2020

Fines and Costs

Criminal Collections:

By Financial Recovery Division and		County	State	
EPC CSCD:		Court	Court	
_	Fines	Costs	Costs	Totals
October	\$9,047	\$3,753	\$4,923	\$17,723
November	9,674	2,099	2,829	14,602
December	12,339	2,509	3,280	18,128
January	11,965	2,386	3,520	17,871
February	13,452	2,914	3,282	19,648
March	13,558	2,459	3,201	19,218
April	7,456	1,597	2,510	11,563
May	10,510	1,784	2,364	14,658
June	11,500	1,723	2,205	15,428
July	8,374	1,329	1,204	10,907
August	7,743	1,231	1,829	10,803
September	9,456	1,315	1,615	12,386
Total Criminal Collections	125,074	25,099	32,762	182,935

Civil Collections:

	997	641	1,638
	699	453	1,152
	1,854	426	2,280
	1,583	336	1,919
	969	596	1,565
			-
	303	178	481
	238	142	380
			-
	238	142	380
	165	170	335
	419	284	703
			_
	7,465	3,368	10,833
\$125,074	\$32,564	\$36,130	\$193,768
	\$125,074	699 1,854 1,583 969 303 238 238 165 419	699 453 1,854 426 1,583 336 969 596 303 178 238 142 238 142 165 170 419 284 7,465 3,368

County of El Paso, Texas 448th District Court Judge Sergio Enriquez October 1, 2019 through September 30, 2020

Fines and Costs

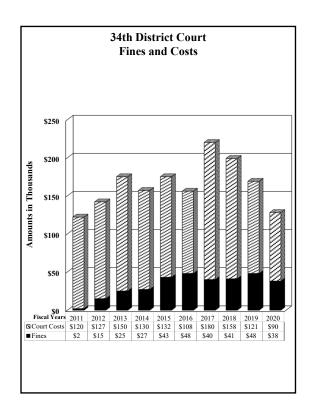
By Financial Recovery Division and EPC CSCD:	Fines	County Court Costs	State Court Costs	Totals
October				
November				
December				
January				
February				
March				
April				
May				
June				
July				
August				
September				
Total Criminal Collections				
<u>Civil Collections:</u>				
By District Clerk:				
October		\$6,587	\$4,298	\$10,885
November	\$1,693	7,619	3,730	13,042
December		5,859	3,782	9,641
January		6,473	4,440	10,913
February		5,667	3,640	9,307
March		5,745	4,118	9,863
April		4,607	2,885	7,492
May		4,837	3,595	8,432
June		6,527	2,601	9,128
July		4,225	2,840	7,065
August		5,537	3,640	9,177
September		4,038	2,840	6,878
Total Civil Collections	1,693	67,721	42,409	111,823
Total Collections	\$1,693	\$67,721	\$42,409	\$111,823

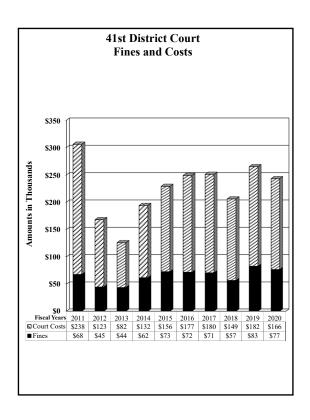
County of El Paso, Texas **Criminal District Court No. 1** Judge Diane Navarrete October 1, 2019 through September 30, 2020

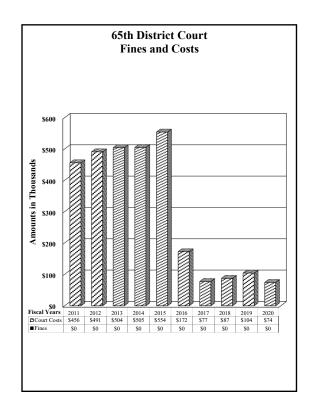
Criminal Collections:

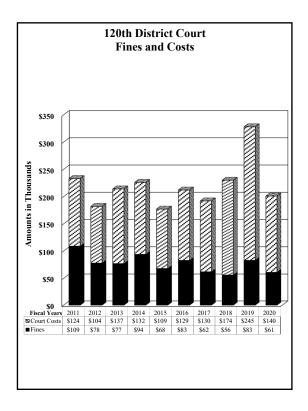
Financial Recovery Division and		County	State	
PC CSCD:		Court	Court	
-	Fines	Costs	Costs	Totals
October	\$7,807	\$1,354	\$3,291	\$12,452
November	6,529	1,106	2,522	10,157
December	10,877	1,427	3,101	15,405
January	7,209	1,216	2,474	10,899
February	14,161	1,516	2,639	18,316
March	11,557	1,289	2,422	15,268
April	9,376	1,214	1,930	12,520
May	9,141	804	1,693	11,638
June	11,672	787	1,335	13,794
July	16,181	1,053	1,957	19,191
August	5,702	489	853	7,044
September	9,578	717	1,130	11,425
Total Criminal Collections	119,790	12,972	25,347	158,109

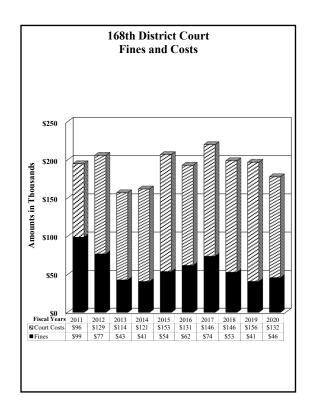
0 + 1		21.520	006	22.416
October		21,530	886	22,416
November		25,815	327	26,142
December		897	718	1,615
January		25,307	2,341	27,648
February		8,251	2,497	10,748
March		639	304	943
April		1,473	187	1,660
May		315	142	457
June		20,760	426	21,186
July		12,524	3,538	16,062
August		381	29	410
September		2,500	1,918	4,418
Total Civil Collections		120,392	13,313	133,705
Total Collections	\$119,790	\$133,364	\$38,660	\$291,814

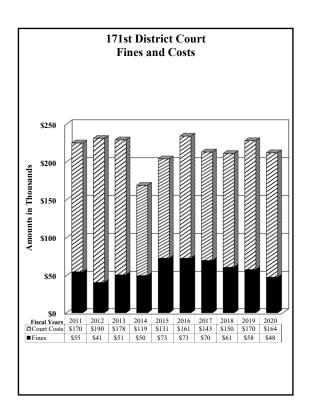


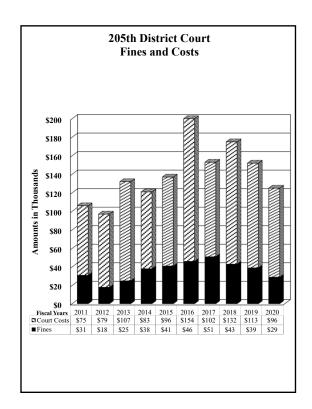


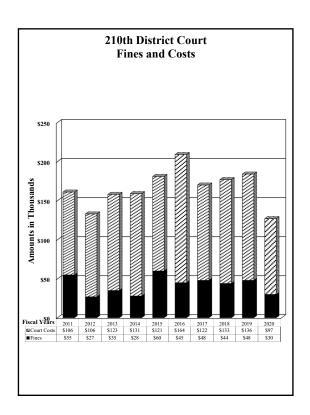


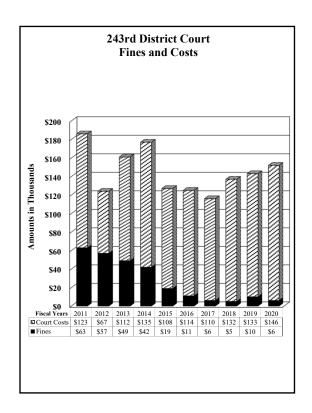


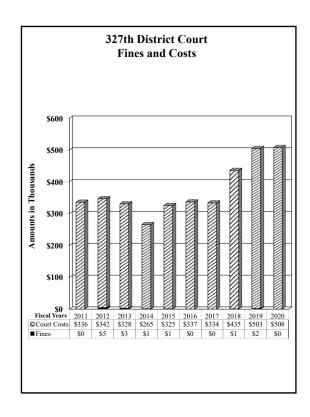


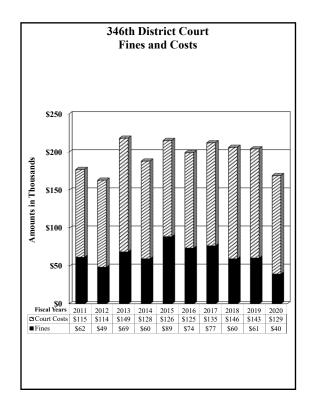


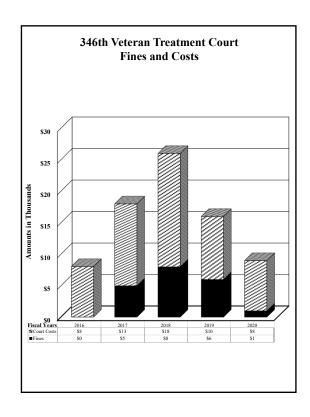


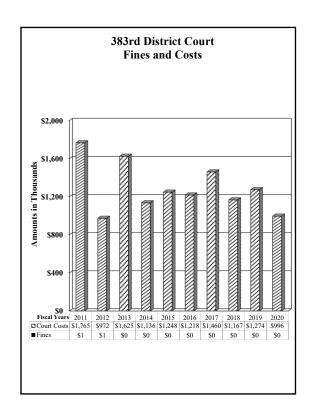


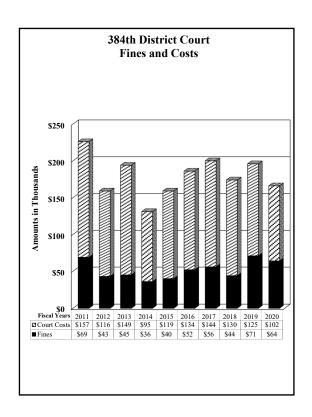


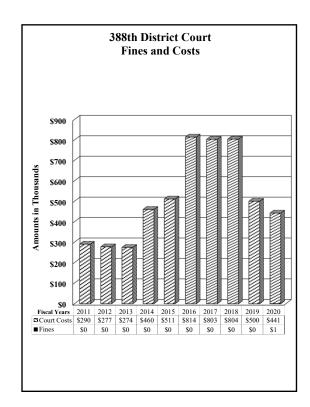


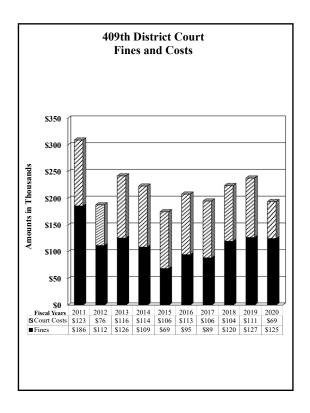


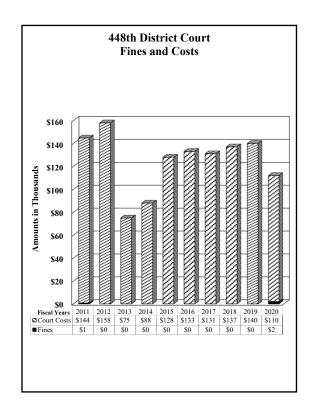


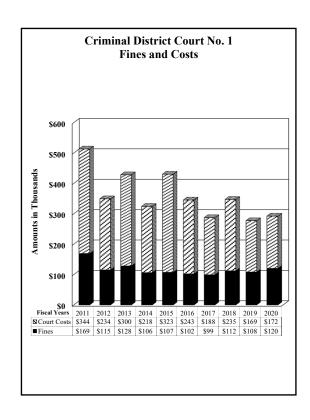












County of El Paso, Texas County Court at Law No. 1 Judge Ruth Reyes October 1, 2019 through September 30, 2020

Fines and Costs

By Sheriff, Financial Recovery Division		County	State	
and EPC CSCD:		Court	Court	
_	Fines	Costs	Costs	Totals
October	\$6,223	\$4,631	\$2,157	\$13,011
November	4,995	4,557	2,250	11,802
December	6,287	4,688	2,223	13,198
January	4,621	3,467	2,157	10,245
February	6,682	5,756	3,433	15,871
March	5,028	4,558	2,546	12,132
April	3,479	3,643	1,497	8,619
May	4,161	5,168	1,360	10,689
June	4,377	2,061	1,127	7,565
July	6,021	2,606	2,427	11,054
August	3,004	1,126	827	4,957
September	6,850	2,882	2,403	12,135
Total Criminal Collections	61,728	45,143	24,407	131,278
Civil Collections:				
By District Clerk and				
County Clerk:				
October		3,495	452	3,947
November		1,086	546	1,632
December		3,084	270	3,354
January		3,180	50	3,230
February		8,373	782	9,155
March		0,5 75	, 02	,,155
April		733	200	933
May		1,209	298	1,507
June		2,362	150	2,512
July		175	130	307
· · · · · · · · · · · · · · · · · · ·		363	182	545
August				
September		2,389	200	2,589
Total Civil Collections		26,449	3,262	29,711
Total Collections	\$61,728	\$71,592	\$27,669	\$160,989

County of El Paso, Texas County Court at Law No. 2 Judge Julie Gonzalez October 1, 2019 through September 30, 2020

Fines and Costs

By Sheriff, Financial Recovery Division and EPC CSCD:		County Court	State Court	
	Fines	Costs	Costs	Totals
October	\$10,497	\$9,157	\$5,520	\$25,174
November	7,832	7,527	4,320	19,679
December	5,993	8,750	4,429	19,172
January	8,186	8,351	5,607	22,144
February	9,920	8,778	4,892	23,590
March	9,598	6,397	4,609	20,604
April	9,258	4,168	3,200	16,626
May	9,203	4,270	2,432	15,905
June	8,931	3,907	2,226	15,064
July	7,886	2,158	1,648	11,692
August	6,973	2,536	2,002	11,511
September	5,929	2,213	2,060	10,202
Total Criminal Collections	100,206	68,212	42,945	211,363
Civil Collections:				
Civil Concetions.				
By District Clerk and				
County Clerk:				
<u> </u>				
October		7,359	864	8,223
November		2,679	698	3,377
December		2,745	719	3,464
January		4,718	607	5,325
February		6,080	782	6,862
March		783	282	1,065
April		3,518	350	3,868
May		2,288	596	2,884
June		1,569	400	1,969
July		4,719	403	5,122
August		815	380	1,195
September		3,403	746	4,149
		3,403	740	7,177
Total Civil Collections		40,676	6,827	47,503
Total Collections	\$100,206	\$108,888	\$49,772	\$258,866

County of El Paso, Texas County Court at Law No. 3 Judge Javier Alvarez October 1, 2019 through September 30, 2020

Fines and Costs

By Sheriff, Financial Recovery Division		County	State	
and EPC CSCD:		Court	Court	
	Fines	Costs	Costs	Totals
October				
November				
December				
January				
February				
March				
April				
May				
June		\$75		\$75
July		75		75
August		75		75
September		75		75
Total Criminal Collections		300		300
Civil Collections:				
By District Clerk and				
County Clerk:				
October		9,315	\$5,758	15,073
November		9,776	6,396	16,172
December		8,170	4,799	12,969
January		10,716	6,540	17,256
February		12,014	6,082	18,096
March		12,651	7,654	20,305
April		5,685	3,744	9,429
May		8,199	5,460	13,659
June		8,223	5,238	13,461
July		8,057	5,335	13,392
August		12,047	5,856	17,903
September		7,142	4,005	11,147
Total Civil Collections		111,995	66,867	178,862
Total Collections		\$112,295	\$66,867	\$179,162

County of El Paso, Texas County Court at Law No. 4 Judge Alex Gonzalez October 1, 2019 through September 30, 2020

Fines and Costs

By Sheriff, Financial Recovery Division		County	State	
and EPC CSCD:		Court	Court	
<u> </u>	Fines	Costs	Costs	Totals
October	\$3,833	\$4,239	\$2,009	\$10,081
November	3,424	3,938	2,048	9,410
December	4,449	5,713	2,596	12,758
January	5,332	5,412	2,472	13,216
February	4,555	5,322	1,651	11,528
March	3,930	3,444	1,376	8,750
April	4,530	2,744	1,699	8,973
May	5,038	3,624	1,086	9,748
June	4,059	1,757	1,020	6,836
July	3,693	1,315	939	5,947
August	4,839	1,566	1,134	7,539
September	1,713	1,774	1,205	4,692
Total Criminal Collections	49,395	40,848	19,235	109,478
Civil Collections:				
By District Clerk and				
County Clerk:				
October		8,326	582	8,908
November		1,968	372	2,340
December		1,127	464	1,591
January		4,929	646	5,575
February		2,076	200	2,276
March		6,127	471	6,598
April		4,190	40	4,230
May		3,351	150	3,501
June		1,107	200	1,307
July		4,945	596	5,541
August		535	314	849
September		5,701	450	6,151
Total Civil Collections		44,382	4,485	48,867
Total Collections	\$49,395	\$85,230	\$23,720	\$158,345

County of El Paso, Texas County Court at Law No. 5 Judge Jesus Rodriguez October 1, 2019 through September 30, 2020

Fines and Costs

By Sheriff, Financial Recovery Division and EPC CSCD:	Fines	County Court Costs	State Court Costs	Totals
October				
November				
December				
January				
February				
March				
April				
May				
June				
July				
August				
September				
Total Criminal Collections				
<u>Civil Collections:</u>				
By District Clerk and County Clerk:				
October		\$22,599	\$13,329	\$35,928
November		18,949	11,688	30,637
December		17,358	10,900	28,258
January		24,280	15,573	39,853
February		23,210	14,724	37,934
March		22,339	14,360	36,699
April		15,760	9,359	25,119
May		20,085	11,498	31,583
June		26,072	15,960	42,032
July		22,970	14,872	37,842
August		22,448	14,137	36,585
September		22,080	13,296	35,376
Total Civil Collections		258,150	159,696	417,846
Total Collections		\$258,150	\$159,696	\$417,846

County of El Paso, Texas County Court at Law No. 6 Judge Sue Kurita October 1, 2019 through September 30, 2020

Fines and Costs

By Sheriff, Financial Recovery Division and EPC CSCD:	Fines	County Court Costs	State Court Costs	Totals
October				
November				
December				
January				
February				
March				
April	\$78		\$2	\$80
May	80			80
June	122			122
July	80			80
August				
September	80			80
Total Criminal Collections	440		2	442
<u>Civil Collections:</u>				
By District Clerk and				
County Clerk:				
October		\$22,117	12,441	34,558
November		25,925	9,872	35,797
December		14,158	8,193	22,351
January		22,110	11,606	33,716
February		26,402	15,363	41,765
March		25,184	12,972	38,156
April		16,983	7,763	24,746
May		15,999	9,537	25,536
June		31,446	9,174	40,620
July		19,596	8,451	28,047
August		39,900	24,949	64,849
September		55,218	32,847	88,065
Total Civil Collections		315,038	163,168	478,206
Total Collections	\$440	\$315,038	\$163,170	\$478,648

County of El Paso, Texas County Court at Law No. 7 Judge Ruben Morales October 1, 2019 through September 30, 2020

Fines and Costs

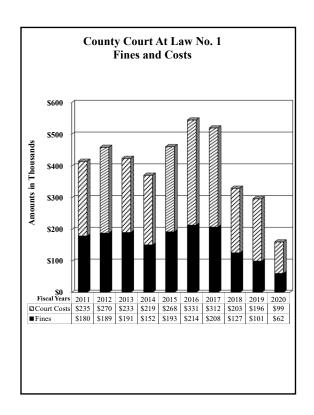
County

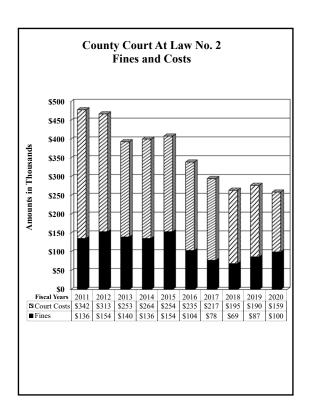
State

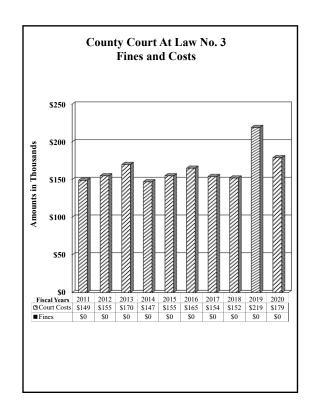
Criminal Collections:

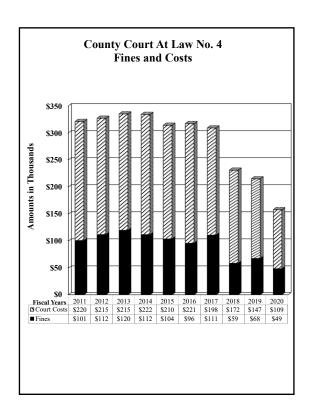
By Sheriff, Financial Recovery Division

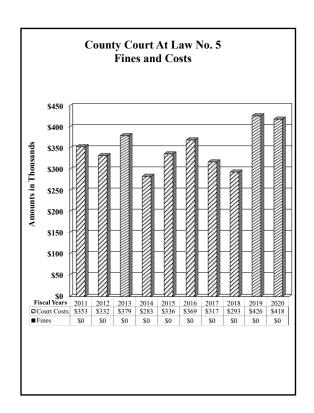
By Sherrin, I maneral receivery Britisten		county	State	
and EPC CSCD:		Court	Court	
<u> </u>	Fines	Costs	Costs	Totals
October	\$6,275	\$4,174	\$2,136	\$12,585
November	2,394	3,337	1,387	7,118
December	2,584	4,058	1,811	8,453
January	4,136	3,763	1,636	9,535
•	6,725			16,472
February March		6,687	3,060	
	3,472	3,010	1,642	8,124
April	2,914	2,401	1,015	6,330
May	3,776	4,699	1,150	9,625
June	1,420	1,873	982	4,275
July	1,500	2,472	1,236	5,208
August	2,306	1,376	1,079	4,761
September	2,958	1,204	976	5,138
Total Criminal Collections	40,460	39,054	18,110	97,624
Civil Collections:				
By District Clerk and				
County Clerk:				
October		5,611	2,041	7,652
November		4,794	2,210	7,004
December		4,565	2,683	7,248
January		6,950	2,294	9,244
February		5,306	2,229	7,535
March		4,531	2,638	7,169
April		3,116	1,465	4,581
May		9,930	2,196	12,126
June		3,877	1,169	5,046
July		3,924	2,168	6,092
August		3,525	1,858	5,383
_				
September		4,278	1,911	6,189
Total Civil Collections		60,407	24,862	85,269
Total Collections	\$40,460	\$99,461	\$42,972	\$182,893

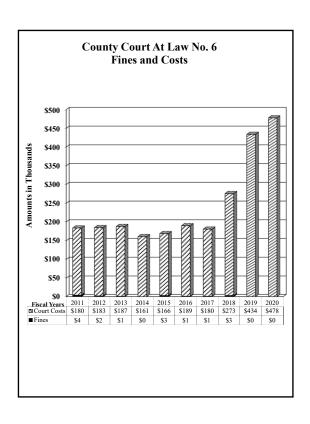


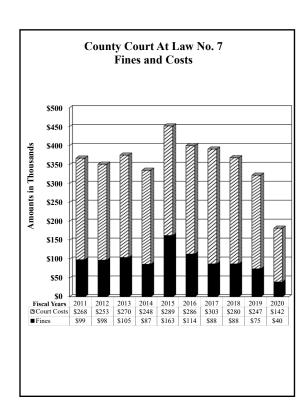












County of El Paso, Texas County Criminal Court No. 1 Judge Alma Trejo October 1, 2019 through September 30, 2020

Fines and Costs

County

State

Criminal Collections:

By Sheriff, Financial Recovery Division

By Sherrin, I municial receivery Britision		County	State	
and EPC CSCD:		Court	Court	
<u> </u>	Fines	Costs	Costs	Totals
October	\$3,203	\$3,307	\$1,454	\$7,964
November	3,784	3,739	1,601	9,124
December	3,877	2,563	1,196	7,636
January	4,967	3,481	1,137	9,585
February	6,677	5,721	1,507	13,905
March	5,548	3,061	1,218	9,827
April	2,664	1,618	605	4,887
May	2,702	3,829	975	
•			889	7,506
June	4,863	2,908		8,660
July	2,356	1,639	669	4,664
August	1,569	1,753	426	3,748
September	4,171	1,338	1,481	6,990
Total Criminal Collections	46,381	34,957	13,158	94,496
Civil Collections:				
By District Clerk and				
County Clerk:				
October		3,967	332	4,299
November		1,850	171	2,021
December		396	100	496
January		223	62	285
February		4,201	403	4,604
March		357	182	539
April		6,546	200	6,746
May		1,735	232	1,967
June		557	232	789
July		4,666	446	5,112
August			382	
		2,238		2,620
September		5,180	50	5,230
Total Civil Collections		31,916	2,792	34,708
Total Collections	\$46,381	\$66,873	\$15,950	\$129,204

County of El Paso, Texas County Criminal Court No. 2 Judge Robert Anchondo October 1, 2019 through September 30, 2020

Fines and Costs

By Sheriff, Financial Recovery Division and EPC CSCD:	Fines	County Court Costs	State Court Costs	Totals
October	\$6,622	\$5,770	\$3,971	\$16,363
November	6,379	4,858	2,890	14,127
December	5,489	4,883	2,841	13,213
January	10,203	6,057	3,965	20,225
February	7,436	7,990	4,738	20,223
March	6,554	5,170	4,049	15,773
April	5,443	2,549	1,814	9,806
May	7,163	5,312	2,448	14,923
June	6,545	2,737	1,292	10,574
July	3,387	3,224	2,636	9,247
August	5,409	3,585	2,730	11,724
September	5,127	2,651	3,270	11,048
	3,127	2,031	3,270	11,040
Total Criminal Collections	75,757	54,786	36,644	167,187
Civil Collections: By District Clerk and County Clerk:				
October		8,844	303	9,147
November		5,271	432	5,703
December		1,280	432	1,712
January		1,135	100	1,235
February		1,449	291	1,740
March		359	182	541
April		980	50	1,030
May		1,148	182	1,330
June		2,400	200	2,600
July		5,375	432	5,807
August		5,535	232	5,767
September		180	50	230
<u> </u>				
Total Civil Collections		33,956	2,886	36,842
Total Collections	\$75,757	\$88,742	\$39,530	\$204,029

County of El Paso, Texas County Criminal Court No. 3 Judge Carlos Carrasco October 1, 2019 through September 30, 2020

Fines and Costs

County

Court

State

Court

Criminal Collections:

and EPC CSCD:

By Sheriff, Financial Recovery Division

una Er e eseb.		Court	Court	
	Fines	Costs	Costs	Totals
October	\$5,821	\$5,517	\$3,293	\$14,631
November	6,078	3,980	2,498	12,556
December	3,285	4,264	2,258	9,807
January	7,236	4,274	2,421	13,931
February	4,511	5,540	2,073	12,124
March	4,460	4,560	2,767	11,787
April	5,993	3,677	1,803	11,473
May	2,461	5,548	1,444	9,453
June	3,929	4,140	1,986	10,055
July	4,289	1,757	1,592	7,638
August	2,074	2,384	1,095	5,553
September	2,840	2,354	1,788	6,982
Total Criminal Collections	52,977	47,995	25,018	125,990
	2 _ 1,2	,		,
Civil Collections:				
By District Clerk and				
County Clerk:				
		2.400	0.64	4.050
October		3,409	864	4,273
November		10,391	550	10,941
December		1,858	300	2,158
January		4,535	542	5,077
February		1,102	292	1,394
March		1,430	382	1,812
April		787	282	1,069
May		2,077	214	2,291
June		1,559	150	1,709
July		6,016	482	6,498
August		197	132	329
September		6,507	514	7,021
Total Civil Collections		39,868	4,704	44,572
Total Collections	\$52,977	\$87,863	\$29,722	\$170,562

County of El Paso, Texas **County Criminal Court No. 4** Judge Jesus Herrera October 1, 2019 through September 30, 2020

Fines and Costs

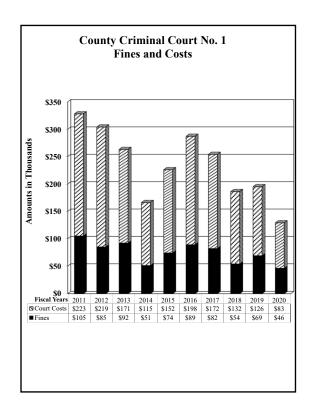
County

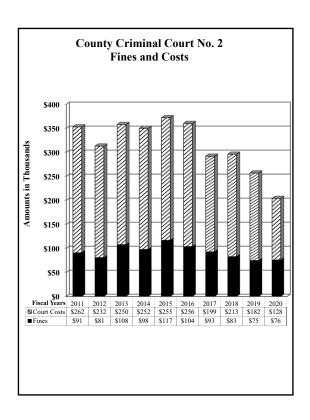
State

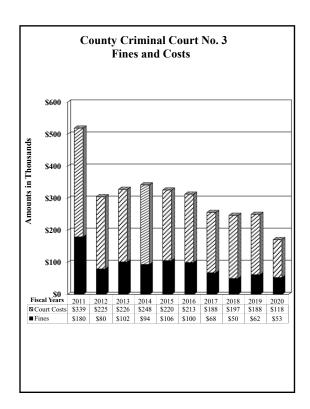
Criminal Collections:

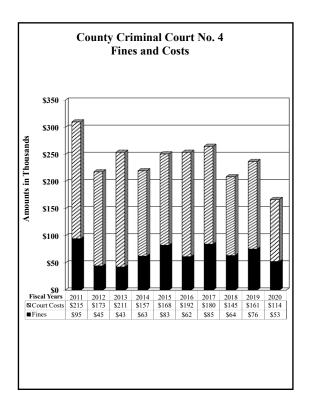
By Sheriff, Financial Recovery Division

Fines October \$6,188 November 5,548 December 6,371 January 5,178 February 7,335 March 5,772 April 3,250 May 3,422 June 3,745 July 2,299 August 2,393 September 1,910	Court Costs \$4,996 3,746 5,169 4,083 3,937 2,604 1,618 3,301 2,449 1,268 1,279 1,093	Court Costs \$2,663 2,133 1,720 1,814 1,177 1,477 1,239 1,090 1,375 619 692 957	Totals \$13,847 11,427 13,260 11,075 12,449 9,853 6,107 7,813 7,569 4,186 4,364 3,960
October \$6,188 November 5,548 December 6,371 January 5,178 February 7,335 March 5,772 April 3,250 May 3,422 June 3,745 July 2,299 August 2,393	\$4,996 3,746 5,169 4,083 3,937 2,604 1,618 3,301 2,449 1,268 1,279 1,093	\$2,663 2,133 1,720 1,814 1,177 1,477 1,239 1,090 1,375 619 692 957	\$13,847 11,427 13,260 11,075 12,449 9,853 6,107 7,813 7,569 4,186 4,364
November 5,548 December 6,371 January 5,178 February 7,335 March 5,772 April 3,250 May 3,422 June 3,745 July 2,299 August 2,393	3,746 5,169 4,083 3,937 2,604 1,618 3,301 2,449 1,268 1,279 1,093	2,133 1,720 1,814 1,177 1,477 1,239 1,090 1,375 619 692 957	11,427 13,260 11,075 12,449 9,853 6,107 7,813 7,569 4,186 4,364
November 5,548 December 6,371 January 5,178 February 7,335 March 5,772 April 3,250 May 3,422 June 3,745 July 2,299 August 2,393	3,746 5,169 4,083 3,937 2,604 1,618 3,301 2,449 1,268 1,279 1,093	2,133 1,720 1,814 1,177 1,477 1,239 1,090 1,375 619 692 957	11,427 13,260 11,075 12,449 9,853 6,107 7,813 7,569 4,186 4,364
December 6,371 January 5,178 February 7,335 March 5,772 April 3,250 May 3,422 June 3,745 July 2,299 August 2,393	5,169 4,083 3,937 2,604 1,618 3,301 2,449 1,268 1,279 1,093	1,720 1,814 1,177 1,477 1,239 1,090 1,375 619 692 957	13,260 11,075 12,449 9,853 6,107 7,813 7,569 4,186 4,364
January 5,178 February 7,335 March 5,772 April 3,250 May 3,422 June 3,745 July 2,299 August 2,393	4,083 3,937 2,604 1,618 3,301 2,449 1,268 1,279 1,093	1,814 1,177 1,477 1,239 1,090 1,375 619 692 957	11,075 12,449 9,853 6,107 7,813 7,569 4,186 4,364
February 7,335 March 5,772 April 3,250 May 3,422 June 3,745 July 2,299 August 2,393	3,937 2,604 1,618 3,301 2,449 1,268 1,279 1,093	1,177 1,477 1,239 1,090 1,375 619 692 957	12,449 9,853 6,107 7,813 7,569 4,186 4,364
March 5,772 April 3,250 May 3,422 June 3,745 July 2,299 August 2,393	2,604 1,618 3,301 2,449 1,268 1,279 1,093	1,477 1,239 1,090 1,375 619 692 957	9,853 6,107 7,813 7,569 4,186 4,364
April 3,250 May 3,422 June 3,745 July 2,299 August 2,393	1,618 3,301 2,449 1,268 1,279 1,093	1,239 1,090 1,375 619 692 957	6,107 7,813 7,569 4,186 4,364
May 3,422 June 3,745 July 2,299 August 2,393	3,301 2,449 1,268 1,279 1,093	1,090 1,375 619 692 957	7,813 7,569 4,186 4,364
June 3,745 July 2,299 August 2,393	2,449 1,268 1,279 1,093	1,375 619 692 957	7,569 4,186 4,364
July 2,299 August 2,393	1,268 1,279 1,093	619 692 957	4,186 4,364
August 2,393	1,279 1,093	692 957	4,364
	1,093	957	
			3,700
	35,543	16 056	
Total Criminal Collections 53,411		10,930	105,910
Civil Collections:			
By District Clerk and			
County Clerk:			
October	5,069	503	5,572
November	7,844	600	8,444
December	2,407	382	2,789
January	3,938	450	4,388
February	8,714	384	9,098
March	3,375	382	3,757
April	3,735	200	3,935
May	749	200	949
June	4,075	350	4,425
July	74	21	95
August	180	50	230
September	16,854	1,064	17,918
Total Civil Collections	57,014	4,586	61,600
Total Collections \$53,411	\$92,557	\$21,542	\$167,510







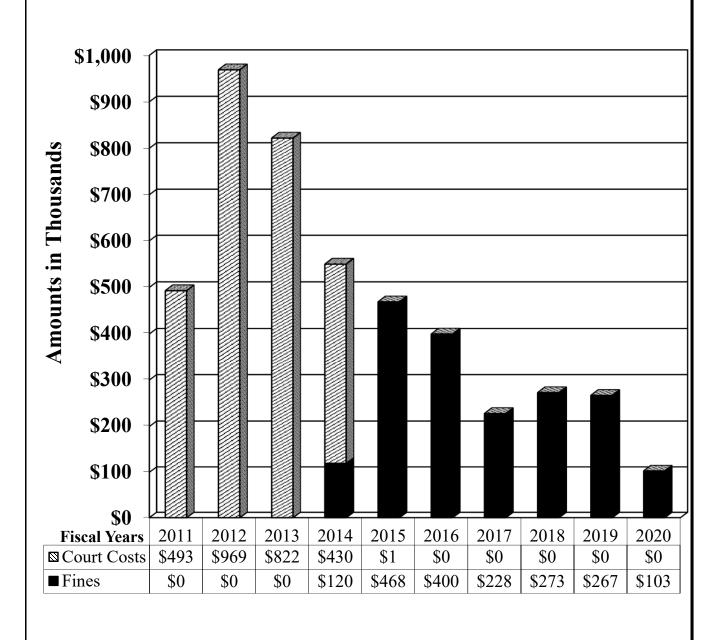


County of El Paso, Texas Jury Duty Court Visiting Judges October 1, 2019 through September 30, 2020

Fines and Costs

By Financial Recovery Division and EPC CSCD:	Fines	County Court Costs	State Court Costs	Totals
October				
November				
December				
January				
February				
March				
April				
May				
June				
July				
August				
September				
Total Criminal Collections				
Total Chillinal Concetions				
Civil Collections: By County Clerk:				
October	\$20,095			\$20,095
November	16,526			16,526
December	13,553			13,553
January	18,735			18,735
February	14,966			14,966
March	12,228			12,228
April	2,244			2,244
May	1,697			1,697
June	836			836
July	634			634
August	498			498
September	683			683
-				
Total Civil Collections	102,695			102,695
Total Collections	\$102,695			\$102,695





County of El Paso, Texas Probate Court No. 1 Judge Patricia Chew October 1, 2019 through September 30, 2020

Fines and Costs

County

State

By Financial Recovery Division:

By I manetal receivery Division.		County	State	
		Court	Court	
_	Fines	Costs	Costs	Totals
October				
November				
December				
January				
February				
March				
April				
May				
June				
July				
August				
September				
Total Criminal Collections				
_				_
Civil Collections:				
By County Clerk:				
0.41		#22.021	Φ 7 172	#20.202
October November		\$23,031	\$7,172	\$30,203
		18,853	5,880	24,733
December		21,230	6,641	27,871
January		19,016	5,714	24,730
February March		21,894	7,030	28,924
		20,362	6,373 4,458	26,735
April May		14,001 15,077	4,438 4,747	18,459 19,824
June		22,642	7,620	30,262
July		22,642	6,418	
August		23,448	7,278	28,019
September				30,726
September		20,139	6,009	26,148
Total Civil Collections		241,294	75,340	316,634
Total Collections		¢2.41.20.4	¢75.240	0216 624
Total Collections =		\$241,294	\$75,340	\$316,634

County of El Paso, Texas Probate Court No. 2 Judge Eduardo Gamboa October 1, 2019 through September 30, 2020

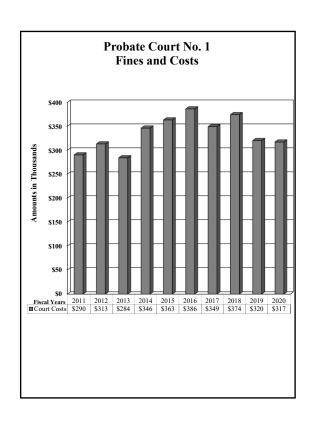
Fines and Costs

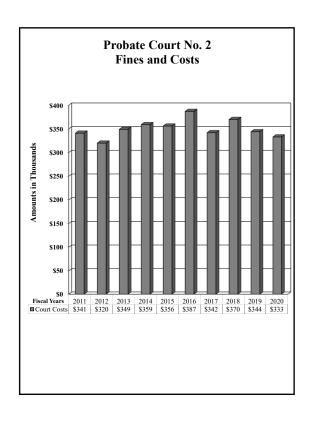
County

State

By Financial Recovery Division:

		Court	Court	
	Fines	Costs	Costs	Totals
October				
November				
December				
January				
February				
March				
April				
May				
June				
July				
August				
September				
Total Criminal Collections				
Total Chillinal Conections				
Civil Collections:				
By County Clerk:				
By County Clerk:		\$22.566	\$6.052	\$20.510
By County Clerk: October		\$22,566 20,327	\$6,953 6,000	\$29,519 26.336
By County Clerk: October November		20,327	6,009	26,336
By County Clerk: October November December		20,327 20,114	6,009 6,033	26,336 26,147
By County Clerk: October November December January		20,327 20,114 20,344	6,009 6,033 5,636	26,336 26,147 25,980
By County Clerk: October November December January February		20,327 20,114 20,344 24,438	6,009 6,033 5,636 7,141	26,336 26,147 25,980 31,579
By County Clerk: October November December January February March		20,327 20,114 20,344 24,438 22,459	6,009 6,033 5,636 7,141 6,556	26,336 26,147 25,980 31,579 29,015
By County Clerk: October November December January February March April		20,327 20,114 20,344 24,438 22,459 14,988	6,009 6,033 5,636 7,141 6,556 5,021	26,336 26,147 25,980 31,579 29,015 20,009
By County Clerk: October November December January February March April May		20,327 20,114 20,344 24,438 22,459 14,988 16,930	6,009 6,033 5,636 7,141 6,556 5,021 5,280	26,336 26,147 25,980 31,579 29,015 20,009 22,210
By County Clerk: October November December January February March April May June		20,327 20,114 20,344 24,438 22,459 14,988 16,930 20,814	6,009 6,033 5,636 7,141 6,556 5,021 5,280 6,244	26,336 26,147 25,980 31,579 29,015 20,009 22,210 27,058
By County Clerk: October November December January February March April May June July		20,327 20,114 20,344 24,438 22,459 14,988 16,930 20,814 22,219	6,009 6,033 5,636 7,141 6,556 5,021 5,280 6,244 6,790	26,336 26,147 25,980 31,579 29,015 20,009 22,210 27,058 29,009
By County Clerk: October November December January February March April May June July August		20,327 20,114 20,344 24,438 22,459 14,988 16,930 20,814 22,219 26,264	6,009 6,033 5,636 7,141 6,556 5,021 5,280 6,244 6,790 7,505	26,336 26,147 25,980 31,579 29,015 20,009 22,210 27,058 29,009 33,769
By County Clerk: October November December January February March April May June July		20,327 20,114 20,344 24,438 22,459 14,988 16,930 20,814 22,219	6,009 6,033 5,636 7,141 6,556 5,021 5,280 6,244 6,790	26,336 26,147 25,980 31,579 29,015 20,009 22,210 27,058 29,009
By County Clerk: October November December January February March April May June July August		20,327 20,114 20,344 24,438 22,459 14,988 16,930 20,814 22,219 26,264	6,009 6,033 5,636 7,141 6,556 5,021 5,280 6,244 6,790 7,505	26,336 26,147 25,980 31,579 29,015 20,009 22,210 27,058 29,009 33,769





County of El Paso, Texas County Mental Health Court No. 1 Heard at Probate Courts October 1, 2019 through September 30, 2020

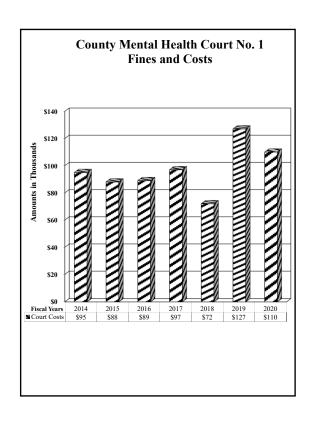
Fines and Costs

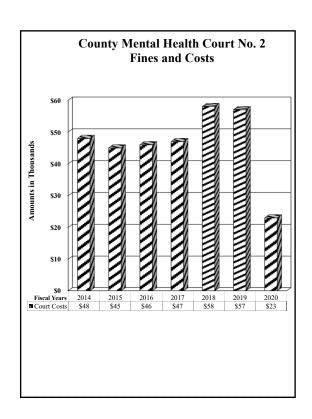
By Financial Recovery Division:	Fines	County Court Costs	State Court Costs	Totals
October				
November				
December				
January				
February				
March				
April				
May				
June				
July				
August				
September				
Total Criminal Collections				
Civil Collections:				
By County Clerk				
October		\$8,134	\$2,366	\$10,500
November		22,078	6,422	28,500
December		13,363	3,887	17,250
January		3,817	1,099	4,916
February		5,229	1,521	6,750
March		581	169	750
April		10,458	3,042	13,500
May		6,682	1,944	8,626
June		5,810	1,690	7,500
July		9,006	2,620	11,626
August		. ,	,	,
September		291	85	376
Total Civil Collections		85,449	24,845	110,294
Total Collections		\$85,449	\$24,845	\$110,294

County of El Paso, Texas County Mental Health Court No. 2 Heard at Probate Courts October 1, 2019 through September 30, 2020

Fines and Costs

By Financial Recovery Division:		County	State	
	T :	Court	Court	T . 1
	Fines	Costs	Costs	Totals
October				
November				
December				
January				
February				
March				
April				
May				
June				
July				
August				
September				
Total Criminal Collections				
Civil Collections:				
By County Clerk				
October				
November		\$5,229	\$1,521	\$6,750
December				
January				
February		872	254	1,126
March				
April				
May				
June		23		23
July		1,453	423	1,876
August		4,358	1,268	5,626
September		6,101	1,775	7,876
Total Civil Collections		18,036	5,241	23,277
Total Collections		\$18,036	\$5,241	\$23,277





County of El Paso, Texas County Attorney Jo Anne Bernal October 1, 2019 through September 30, 2020

<u>Fees</u>

Collections:

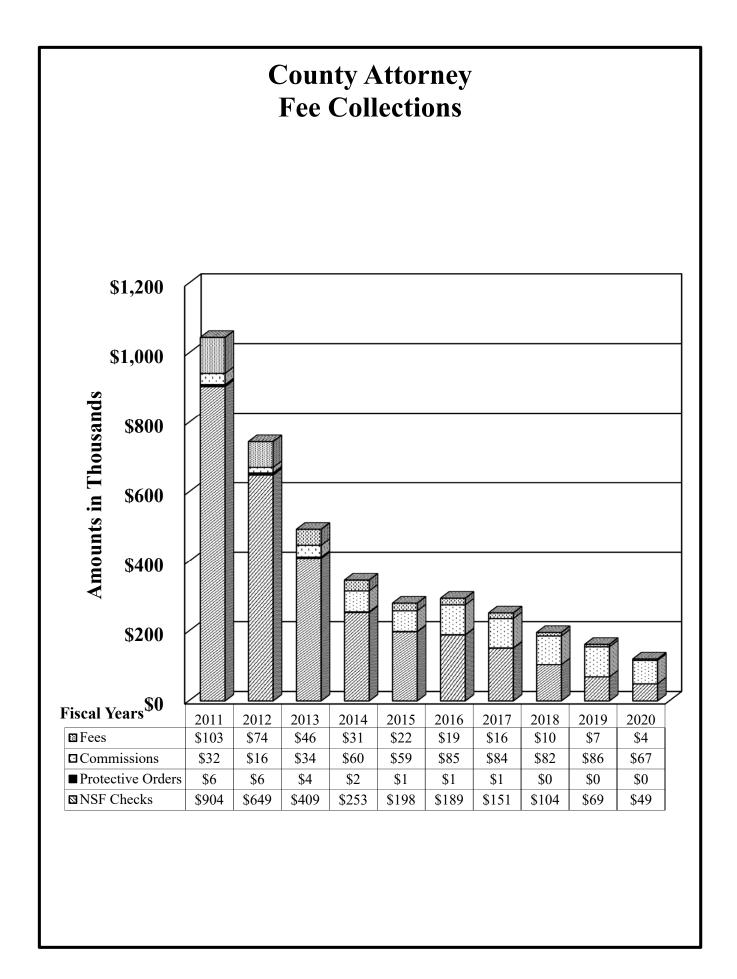
By	County	Attorney:	

Miscellaneous Commissions Non-sufficient Funds Checks and County Attorney Fees Protective Order Application Fees	\$31,494 53,094 54	\$84,642
For Other County Offices:		
County Clerk - Bond forfeiture Commissions	35,600	35,600
Total Collections		\$120,242
<u>Disbursements:</u>		
To County Treasury:		
Bad Check Operating Account		\$4,365
County Attorney Commissions Fund		67,094
General Fund		54
Non-sufficient Funds Check Trust Fund		48,729
Total Disbursements		\$120,242

County of El Paso, Texas County Attorney Jo Anne Bernal October 1, 2019 through September 30, 2020

Collections

			Protective			
		County	Order		Bond	
	NSF	Attorney	Application	Other	Forfeiture	
_	Checks	Fees	Fees	Commissions	Commissions	Totals
0 + 1	#2.075	#270	0.5.4	Ф2. (22	#2 000	ΦO (22
October	\$2,875	\$270	\$54	\$3,623	\$2,800	\$9,622
November	2,244	195		3,010	9,400	14,849
December	3,160	450		925	4,600	9,135
January	7,353	570		3,084	1,300	12,307
February	3,562	275		4,919	2,100	10,856
March	3,487	355		752	200	4,794
April	2,079	180		1,800	3,600	7,659
May	3,002	370		2,309	2,300	7,981
June	1,514	195		3,502	2,000	7,211
July	4,487	240		2,932	3,600	11,259
August	7,338	525		1,308	1,500	10,671
September	7,628	740		3,330	2,200	13,898
Totals	\$48,729	\$4,365	\$54	\$31,494	\$35,600	\$120,242



County of El Paso, Texas

County Clerk

Delia Briones

October 1, 2019 through September 30, 2020

Fees

Collections:

Filings and Recordings:			
Certified Copies	\$62,477		
Courthouse Security	116,750		
Deeds	2,329,244		
Financial Statements and Assumed Names	10,652		
Records Management & Preservation	1,152,800	\$3,671,923	
Vital Statistics:			
Birth Certificates	658,892		
Certified Copies of Marriage Licenses	41,790		
Death Certificates	44,101		
Marriage Licenses	174,435	919,218	
Other Clerk's Fees:			
Administrative Fee	145		
Archive Fee	1,159,225		
County Clerk's Fee	2,614,376		
Vitals Preservation Fees	50,064		
Miscellaneous Fees	86	3,823,896	
Total County Clerk's Fees Collected	80	3,023,090	\$8,415,037
Total County Clerk's Lees Conceded			\$6,415,657
Licenses and Permits:			
Beer and Wine Licenses		640	
Sewage Inspection Permits		59,090	59,730
Court Costs:			
Bond Forfeitures		35,600	
Civil		331,776	
County Sheriff		153,162	
Courthouse Security		19,325	
Citiation of Publication		0.00	
Alternative Dispute Resolution		55,141	
Court Reporter Fees		93,173	
Interest Income		3,970	
Judges' Educational Fund		33,280	
Jury Fund		160	
Legal Service Fee		27,785	
Library Fund		128,527	
Probate		158,323	
Records Management & Preservation		37,000	
State E-filing System		143,048	
CC Court of Appeals Fee- Eigth District of Texas Court		9,848	
Texas Judicial Fund		355,717	
Judicial and Court Personnel Training Fee		30,761	
State Judicial Support Fee		4,704	
Support Court Guardianship Fee		43,500	1,664,800
Miscellaneous State Fees:			
Birth Certificate Comptroller Fees-State		58,810	
Birth Certificate Fees-State		1,039	
Marriage License Fees-State		174,435	
Sewage Inspection Fees-State		1,940	236,224
Total Collections		=	\$10,375,791

(continued)

County of El Paso, Texas

County Clerk

Delia Briones

October 1, 2019 through September 30, 2020

Disbursements

Disbursements:

To County Treasury:		
Archive Fees	\$1,159,225	
County Attorney Commissions	35,600	
County Clerk Records Management & Preservation Fund	1,152,800	
Courthouse Security	136,075	
General Fund	6,814,661	
Library Fund	128,527	
Records Management & Preservation Fund	37,000	
Vitals Preservation Fees	50,064	\$9,513,952
To Others:		
Alternative Dispute Resolution	55,141	
State of Texas	806,698	861,839
Total Disbursements		\$10,375,791
		(concluded)

County of El Paso, Texas County Clerk Delia Briones

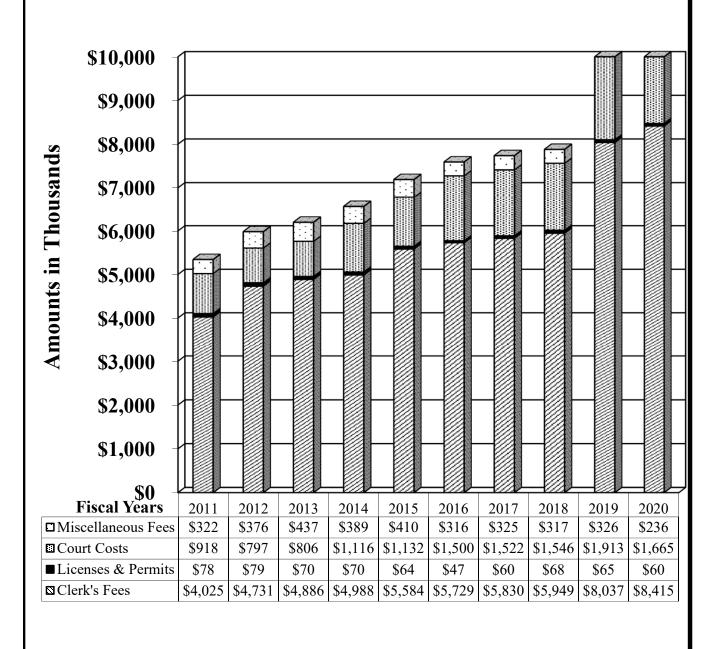
October 1, 2019 through September 30, 2020

Fees (1)

	County Clerk Fees	Court Costs	Beer and Wine Licenses	Sewage Inspection Permits	State Miscellaneous Fees	Totals
October	\$744,650	\$166,848	\$70	\$4,740	\$27,311	\$943,619
November	615,095	163,288	20	4,420	22,923	805,746
December	666,124	126,196	50	4,840	22,375	819,585
January	762,166	135,481	60	5,050	27,057	929,814
February	684,672	156,749	95	4,920	29,016	875,452
March	670,314	120,346	35	9,135	20,092	819,922
April	565,779	103,197	10	2,920	955	672,861
May	560,910	108,219	10	4,210	6,141	679,490
June	726,400	126,533	40	1,630	15,313	869,916
July	814,580	146,278	95	6,745	27,382	995,080
August	792,743	137,931	70	4,255	19,851	954,850
September	811,604	169,764	85	6,225	17,808	1,005,486
	\$8,415,037	\$1,660,830	\$640	\$59,090	\$236,224	\$10,371,821

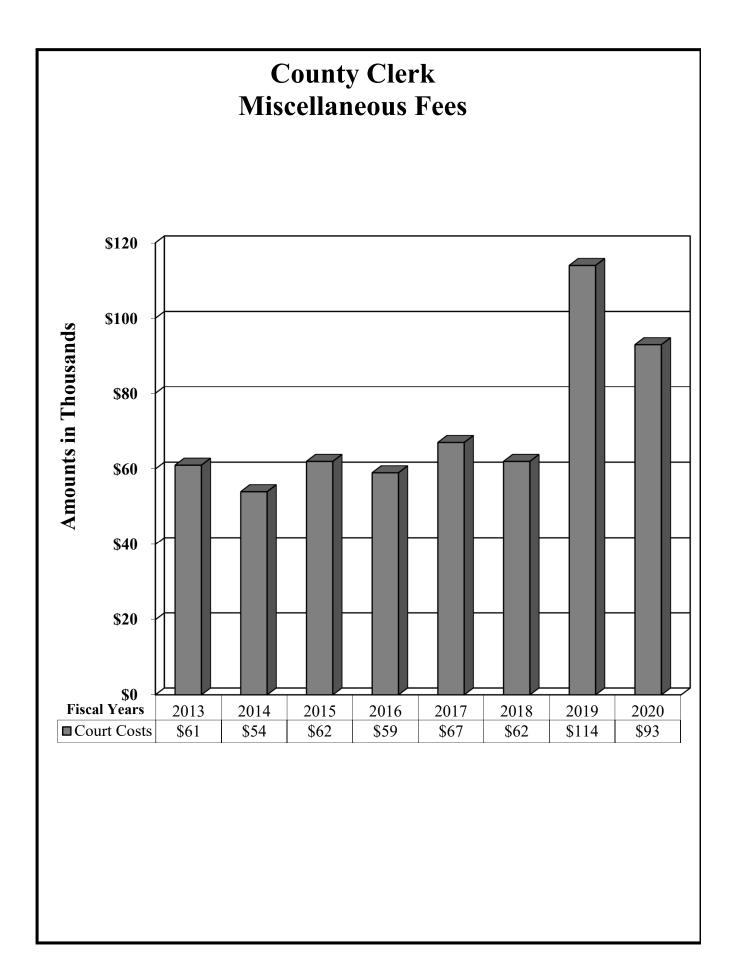
⁽¹⁾ This table excludes interest income.





County of El Paso, Texas County Clerk Miscellaneous Fees October 1, 2019 through September 30, 2020

By Financial Recovery Division and EPC CSCD:	Fines	County Court Costs	State Court Costs	Totals
October				
November				
December				
January				
February				
March				
April				
May				
June				
July				
August				
September				
Total Criminal Collections				
Civil Collections:				
By County Clerk:				
October		\$11,609	\$292	\$11,901
November		7,078	92	7,170
December		7,896	120	8,016
January		8,897	697	9,594
February		8,703	69	8,772
March		6,068	246	6,314
April		3,934	338	4,272
May		4,824	50	4,874
June		6,652	90	6,742
July		9,915	268	10,183
August		7,997	120	8,117
September		6,750	209	6,959
Total Civil Collections		90,323	2,591	92,914
Total Collections		\$90,323	\$2,591	\$92,914



County of El Paso, Texas County Administration Financial Recovery Division October 1, 2019 through September 30, 2020

Fees

Collections:		
County Court Costs and Fees:		
Constable Fees	\$195	
County Clerk CCC-DWI-PD	23,612	
County Clerk's Fees	121,105	
Court Appointed Attorney Fees	2,643	
Courthouse Security	11,160	
Judicial Support County (SJPC)	857	
Juvenile Case Management Fee	155	
Fines	1,162,854	
Jury Fees	6,344	
Local Crime Stoppers	1,543	
Other Fees	8,147	
Prosecuting Attorney Fees	25,075	
Records Management Fees	50,117	
Sheriff Fees	32,734	
Time Payment Fees	15,604	\$1,462,145
State Court Costs:		
Compensation for Victims of Crime	14,938	
Consolidated Court Costs Fees	223,598	
Correctional Management Institute Fee	1	
Department of Public Safety	1,739	
DNATesting Fee	4,481	
Emergency Medical System	69,242	
Fugitive Apprehension	7	
Judicial and Court Personnel Training	3	
	1	
Juvenile Crime and Delinquency Fees		
State Traffic Fee	982	
Texas Judicial Fund	9,869	
Time Payment Fees	15,242	
University of Texas-El Paso	32	
Judiciary Support State (SJFS)	7,705	
Drug Court Fund (DWI-DCF)	87,172	
Indigent Defense Fund (IDF)	2,848	
State E-filing System	6,982	444,842
Total Collections		\$1,906,987 (1)
Disbursements:		
General Fund	\$1,400,868	
Courthouse Security	11,160	
Records Management and Preservation		
State of Texas	50,117 444,842	
State Of Texas	444,042	
Total Disbursements		\$1,906,987

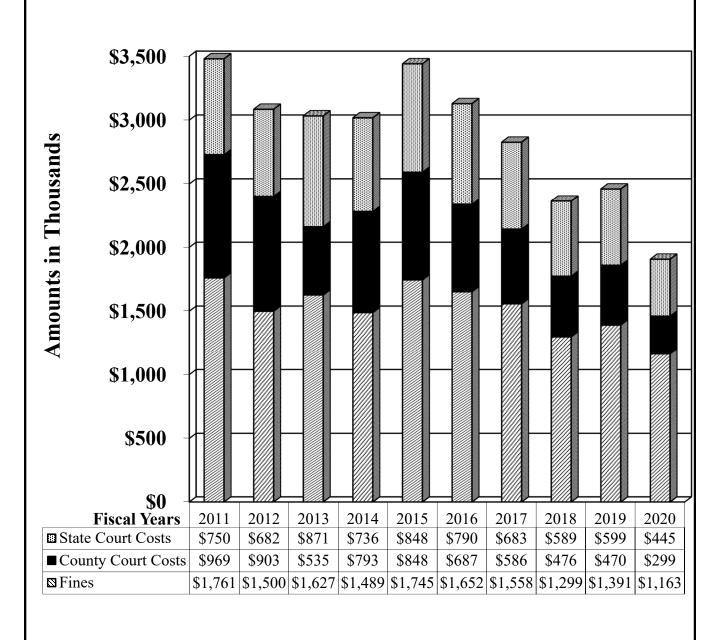
⁽¹⁾ In addition to total collections, an amount of \$586,781 was collected for the Justices of the Peace.

County of El Paso, Texas County Administration Financial Recovery Division October 1, 2019 through September 30, 2020

Fees

-	County Clerk Fees	Courthouse Security	Records Management Fees	Other County Court Costs and Fees	Fines	State Court Costs	Totals
October	\$14,812	\$897	\$6,175	\$17,870	\$100,543	\$50,071	\$190,368
November	13,105	734	5,115	14,751	92,552	40,731	166,988
December	12,758	763	5,269	14,511	93,444	41,185	167,930
January	12,862	1,089	5,325	13,452	105,925	46,367	185,020
February	13,385	1,389	5,664	13,589	125,938	48,943	208,908
March	11,453	1,362	4,979	10,529	111,035	45,294	184,652
April	7,766	958	3,294	6,632	81,497	31,766	131,913
May	6,936	752	2,786	5,350	93,608	27,953	137,385
June	7,394	753	2,995	5,710	100,369	29,216	146,437
July	7,319	785	3,031	5,115	102,006	30,030	148,286
August	6,549	769	2,738	4,686	72,724	25,720	113,186
September	6,766	909	2,746	4,714	83,213	27,566	125,914
Totals	\$121,105	\$11,160	\$50,117	\$116,909	\$1,162,854	\$444,842	\$1,906,987

County Administration Financial Recovery Division Criminal Fee Collections



County of El Paso, Texas County Sheriff Richard Wiles

October 1, 2019 through September 30, 2020

Funds and Fees

Collections: Interest Income:		
N.O.W. Account		\$5,950
By Sheriff:		
Prisoner Maintenance:		
Federal Prisoners	\$18,569,360	
City of El Paso Prisoners	374,088	
U.S. Extradition Service, LLC	6,400	
Weekender Prisoner	720	18,950,568
Miscellaneous:		
Bail Bond Posting Fee	131,370	
Executions and Orders of Sale	128,833	
Foreign Civil Costs	42,567	
Identification Records	35,673	
Alarm Permit	4,500	
Sexually Oriented Business	13,975	
Special Events	720	
Bail Bond Background Application Fees	3,626	361,264
Total Collections by Sheriff		19,317,782
By Other County Offices:		
County Clerk	153,162	
Financial Recovery Division	32,734	
District Clerk	216,995	
Justices of the Peace	172,711	575,602
Total Funds and Fees Collected	=	\$19,893,384
Disbursements:		
To County Treasury:		
Prisoner Maintenance:		
U. S. Marshall	\$18,569,360	
City of El Paso	374,088	
U.S. Extradition Service, LLC	6,400	
Weekender Prisoner	720	\$18,950,568
N. O. W. Account Interest Earned		5,950
Miscellaneous Fees		361,264
Total Direct Disbursements to County Treasury	_	19,317,782
Disbursements to County by Other Offices:		
County Clerk	153,162	
Financial Recovery Division	32,734	
District Clerk	216,995	
Justices of the Peace	172,711	575,602
Total Disbursements		\$19,893,384

County of El Paso, Texas County Sheriff Richard Wiles October 1, 2019 through September 30, 2020

Funds and Fees (1)

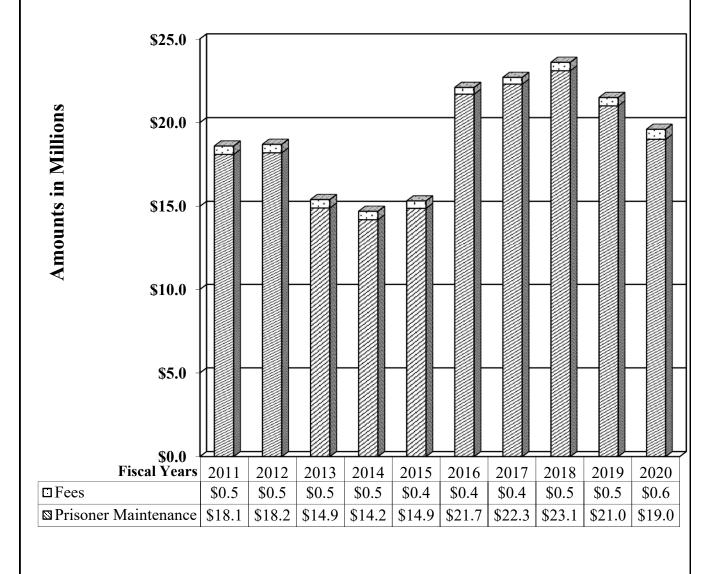
Collections:

	Prisoner		By Other County	
	Maintenance	Miscellaneous	Officers	Totals
October	\$1,885,894	\$28,001	\$238,874	\$2,152,769
November	1,788,054	33,440	38,945	1,860,439
December	1,698,694	28,150	26,394	1,753,238
January	1,820,214	27,039	52,649	1,899,902
February	1,994,374	32,579	41,906	2,068,859
March	1,901,814	36,789	21,762	1,960,365
April	1,398,294	21,255	37,681	1,457,230
May	1,043,174	21,644	28,911	1,093,729
June	1,072,854	36,837	20,702	1,130,393
July	1,308,454	24,240	19,092	1,351,786
August	1,519,894	37,129	27,415	1,584,438
September	1,518,854	34,161	21,271	1,574,286
Totals	\$18,950,568	\$361,264	\$575,602	\$19,887,434

(1) This table excludes the interest income.

Collections by Justices of the Peace:	Misdemeanor Totals
Robert T. Pearson, Precinct No. 1 (Northwest)	\$167
Brian J. Haggerty, Precinct No. 2 (Northeast)	24,890
Josh Herrera, Precinct No. 3 (Central)	18,837
Rebeca Bustamante, Precinct No. 4 (East)	33,035
John Chatman, Precinct No. 5 (Lower Valley)	25,799
Ruben Lujan, Precinct No. 6, Place 1 (Clint)	10,118
Enedina Nina Serna, Precinct No. 6, Place 2 (Far East)	32,001
Stephanie Frietze, Precinct No. 7 (Vinton)	18,934
Total Collections by Justice of the Peace	\$163,781

County Sheriff Funds and Fees Collected



County of El Paso, Texas County Tax Assessor-Collector Ruben P. Gonzalez October 1, 2019 through September 30, 2020

Funds and Fees

Collections:		
Interest Income:		
N. O. W. Account		\$41,562
Fees:		
County		21,186,769
Funds:		
County	\$217,676,174	
State	156,054,105	
Total Funds		373,730,279
Total Collections		\$394,958,610
	-	
<u>Disbursements:</u>		
Remitted to County Treasury:		
N. O. W. Account Interest		\$41,562
Fees of Office		21,186,769
Funds of Office		217,676,174
Other Remittances:		
State		156,054,105
Total Disbursements		\$394,958,610

County of El Paso, Texas County Tax Assessor-Collector Ruben P. Gonzalez

October 1, 2019 through September 30, 2020

<u>Funds</u>

	County	State
Ad Valorem Taxes:		
Current Taxes	\$211,219,823	
Delinquent Taxes	1,536,367	
Penalties and Interest	863,016	
Total Ad Valorem Taxes	213,619,206	
Other Funds:		
Vehicle Registrations	360,000	\$47,352,984
Beer and Wine Licenses	83,027	
Hotel Occupancy Taxes	3,613,941	
State Titles		1,381,176
Vehicle Sales Taxes (Comptroller)		106,629,285
Road and Bridge		
Farms Fees		1,855
Rebuilt Fees		688,805
Total Other Funds	4,056,968	156,054,105
Total Funds	\$217,676,174	\$156,054,105

County of El Paso, Texas County Tax Assessor-Collector Ruben P. Gonzalez October 1, 2019 through September 30, 2020

<u>Fees</u>

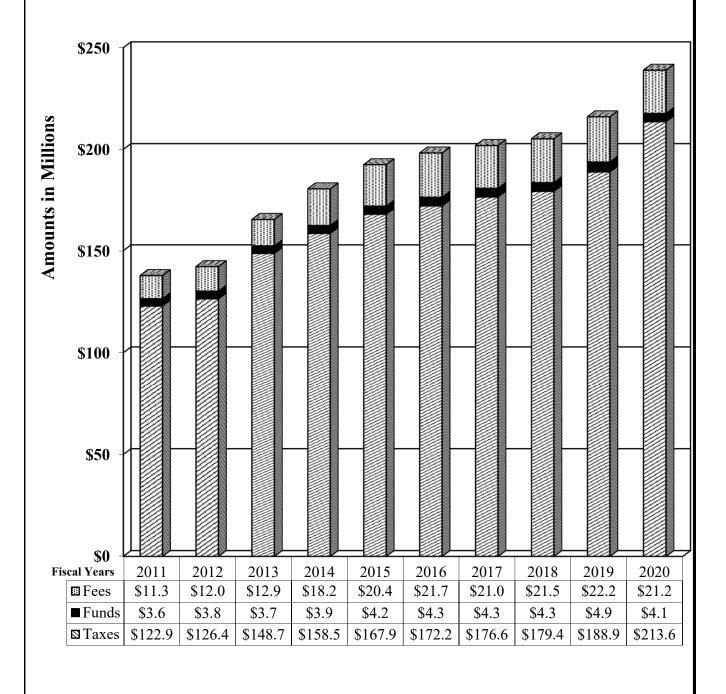
Vehicle Registrations Registration Fees Road and Bridge Title Fees Mobility Fund Fees Total Highway Licenses and Titles	\$1,215,785 6,551,300 863,230 6,551,230	\$15,181,545
		¥ - • , - • - , • · •
Other Fees: County Liquor Licenses	158,315	
County Occupation Permits	27,064	
Vehicle Sales Taxes (CRB Fund)	5,630,885	
Non-sufficient Funds Checks	3,090	
Miscellaneous	35,895	
Title Runner Licenses	11,925	
Scofflaw fees	30,210	
68 A-Inspections performed	107,840	
Total Other Fees		6,005,224
Total Fees of Office		\$21,186,769

County of El Paso, Texas County Tax Assessor-Collector Ruben P. Gonzalez October 1, 2019 through September 30, 2020

Disbursements

	N. O. W.			County	State
	Account Interest	Fees	Funds	Totals	Totals
October	\$2,450	\$1,305,277	\$4,247,310	\$5,555,037	\$14,208,919
November	2.429	1,101,178	10,276,425	11,380,032	11,765,515
December	6,433	1,253,991	98,578,175	99,838,599	12,796,420
January	4,277	1,388,270	66,131,761	67,524,308	13,995,234
February	4,496	1,324,638	26,924,443	28,253,577	13,185,923
March	2,826	1,336,626	3,018,077	4,357,529	13,210,895
April	2,817	6,098,709	1,861,985	7,963,511	5,312,591
May	4,728	1,758,445	2,071,295	3,834,468	11,749,200
June	3,175	1,547,970	1,421,342	2,972,487	15,608,868
July	2,885	1,457,748	1,759,202	3,219,835	16,005,440
August	2,625	1,321,299	892,697	2,216,621	13,759,016
September	2,421	1,292,618	493,462	1,788,501	14,456,084
Totals	\$41,562	\$21,186,769	\$217,676,174	\$238,904,505	\$156,054,105





County of El Paso, Texas District Clerk

Norma Favela Barceleau

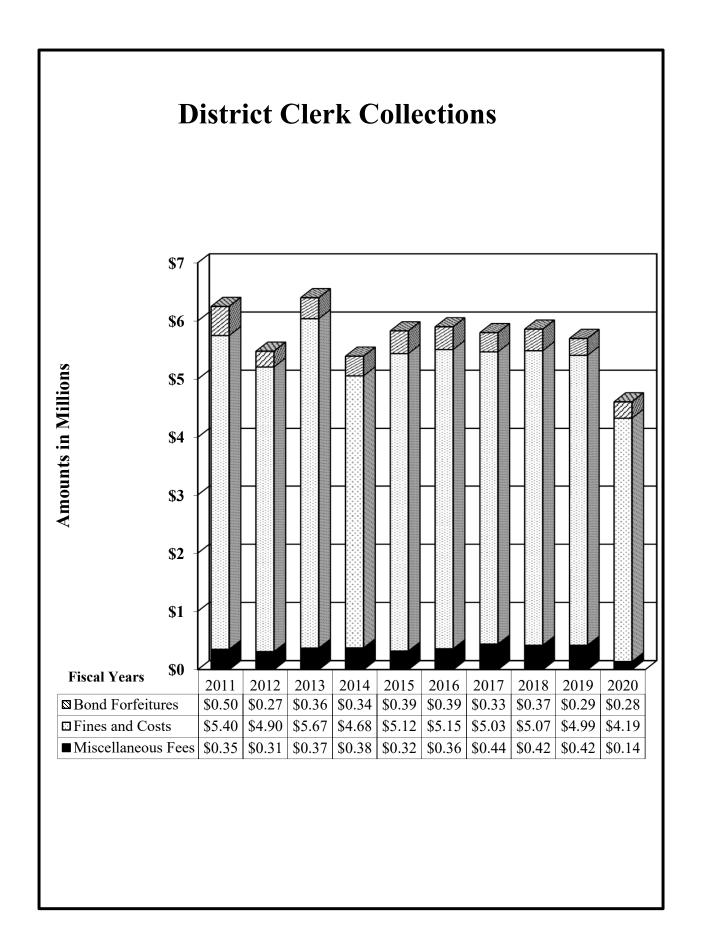
October 1, 2019 through September 30, 2020

Fees

Fines and Court Costs:		
Alternative Dispute Resolution Fund	\$133,882	
Bond Forfeitures	276,500	
Court Reporter Fees	267,038	
Courthouse Security	48,596	
District Clerk Fees	1,330,697	
District Clerk Record Management	235,673	
Court Records Preservation Fund	107,637	
Domestic Relations	144,825	
Fines	500	
Family Protection Fees	52,782	
Jury Fees	47,367	
Jury Fines	101,470	
Legal Service Fees	93,525	
Library Fees	312,520	
Non-Disclosure Fees	1,008	
Records Management and Preservation Fund	11,061	
Sheriff Fees	216,995	
County Attorney Protective Orders	54	
Support of the State Judiciary Fund	329,626	
Judicial and Court Personnel Training Fees	44,337	
Eight District Court Of Appeals	49,316	
State eFiling System Fund	271,877	
Texas Judicial Fund	390,736	\$4,468,022
Miscellaneous:		
Fees collected for other Counties	20,763	
Refundable Fees	5,499	
Passport Acceptance Fees	141,190	167,452
Total Collections		\$4,635,474
Total Concetions		ψ 1 ,033,474
Disbursements:		
General Fund		\$2,421,900
State		1,175,749
Law Library Fund		312,520
Records Management and Preservation Fund		11,061
District Clerk Fees Record Management Fund		235,673
Family Protection Fee Fund		52,782
Courthouse Security Fund		48,596
Sheriff		216,995
County Atty Protective Orders		54
Others		26,262
Alternative Dispute Resolution Fund		133,882
Total Disbursements		\$4,635,474

District Clerk Norma Favela Barceleau October 1, 2019 through September 30, 2020

	Fines and Court	Bond	Miscellaneous	Other	
Month	Costs	Forfeitures	Fees	Fees	Total
October	\$404,715	\$24,888	\$22,995	\$3,075	\$455,673
November	356,649	28,216	21,630	2,733	409,228
December	298,965	5,415	16,800	1,771	322,951
January	407,632	28,135	28,455	1,790	466,012
February	388,700	57,778	26,670	2,600	475,748
March	361,229	2,572	23,765	2,565	390,131
April	257,368	6,557	-	1,896	265,821
May	281,166	22,064	-	2,357	305,587
June	320,964	47,851	-	1,198	370,013
July	312,914	16,110	-	2,751	331,775
August	384,734	16,470	-	1,938	403,142
September	416,486	20,444	875	1,588	439,393
·					
Total	\$4,191,522	\$276,500	\$141,190	\$26,262	\$4,635,474

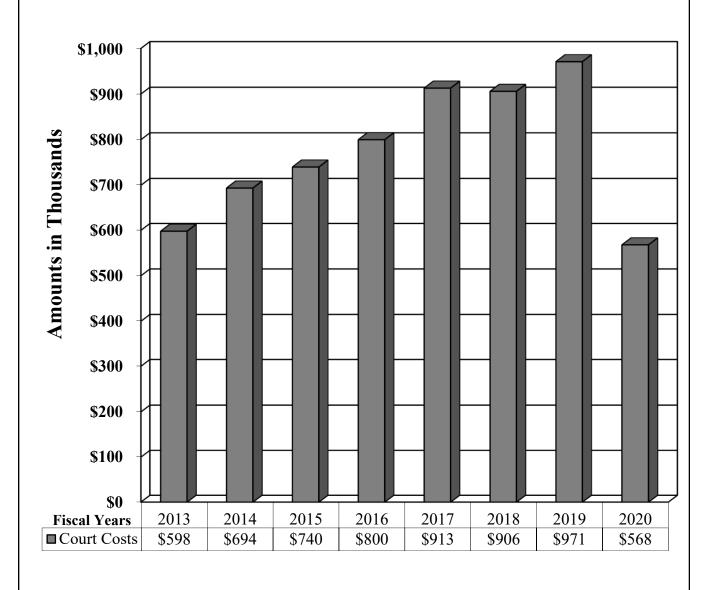


County of El Paso, Texas District Clerk Miscellaneous Fees October 1, 2019 through September 30, 2020

Criminal Collections:

By Financial Recovery Division and EPC CSCD:	Fines	County Court Costs	State Court Costs	Totals
October				
November				
December				
January				
February				
March				
April				
May				
June				
July				
August				
September				
Civil Collections: By District Clerk:				
October		Φ 5 0,000	\$0.227	¢(0.11(
November		\$59,889	\$9,227	\$69,116 52,183
December		46,835 43,046	5,348 5,743	48,789
January		59,503	6,402	65,905
February		55,786	6,562	62,348
March		51,178	8,735	59,913
April		17,427	7,720	25,147
May		24,120	8,988	33,108
June		25,864	11,033	36,897
July		25,032	10,617	35,649
August		26,810	10,805	37,615
September		29,704	12,058	41,762
r		,,,	12,000	.1,702
Total Civil Collections		465,194	103,238	568,432
Total Collections		\$465,194	\$103,238	\$568,432



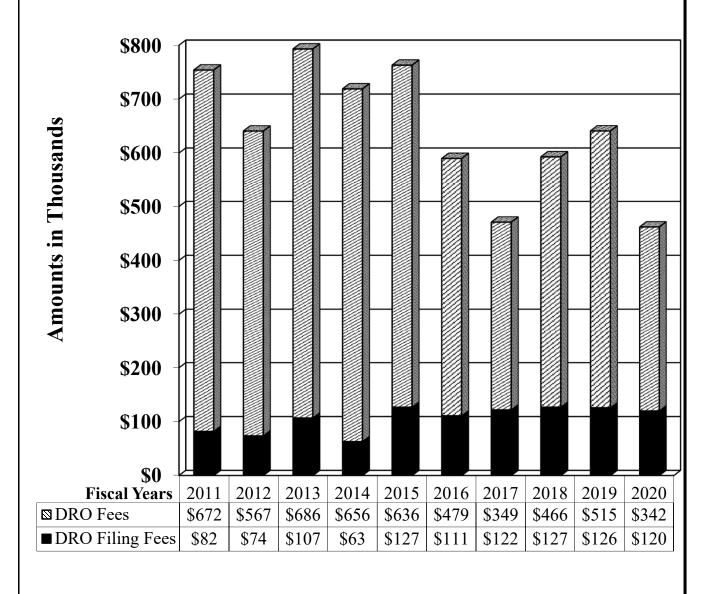


County of El Paso, Texas Domestic Relations Office Brian Stanley, Executive Director October 1, 2019 through September 30, 2020

Child Support Division

Collections:		DRO Filing Fees	DRO Service		
	DRO	Collected by	Collected by	State	
	Fees	District Clerk	District Clerk	Disbursements	Totals
October	\$35,563	\$5,889	\$4,716		\$46,168
November	25,138	4,327	3,060		32,525
December	30,212	4,718	3,456	\$36,217	74,603
January	23,926	6,031	4,816	35,595	70,368
February	25,060	5,335	4,902	24,061	59,358
March	25,724	6,029	6,804	11,730	50,287
April	18,741	4,167	3,636	35,888	62,432
May	29,140	4,264	4,536	70,664	108,604
June	37,242	5,426	5,791	35,287	83,746
July	30,522	5,234	5,292	30,648	71,696
August	29,889	5,508	4,788	24,063	64,248
September	30,607	5,642	5,256	103,295	144,800
Totals	\$341,764	\$62,570	\$57,053	\$407,448	\$868,835





County of El Paso, Texas EPC CSCD

Magdalena Morales-Aina, Director October 1, 2019 through September 30, 2020

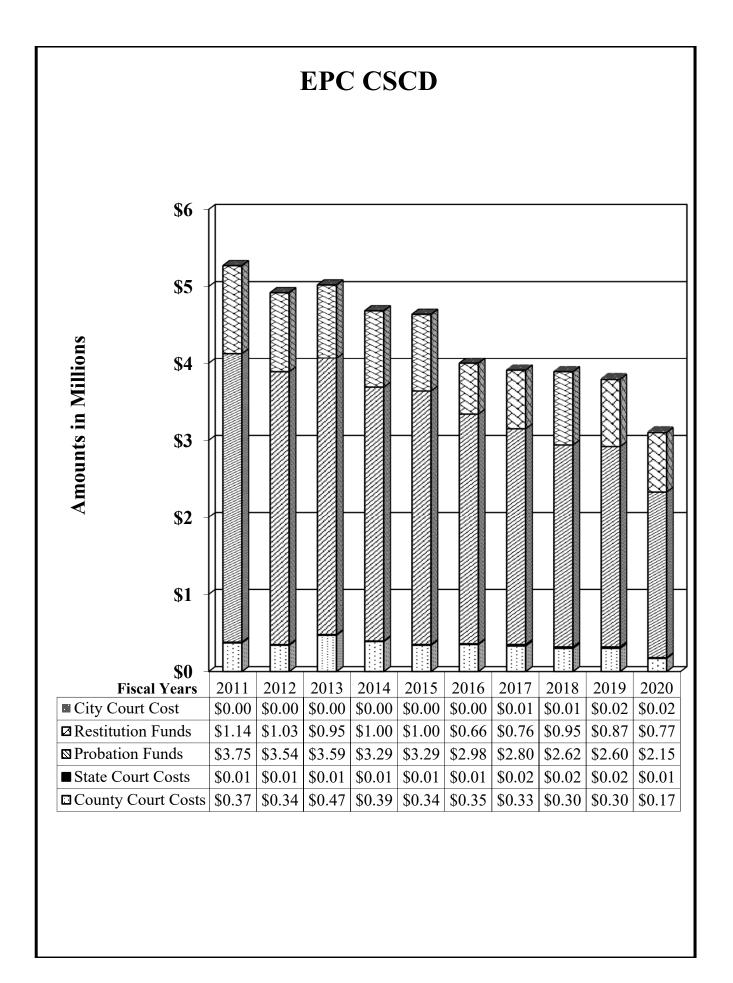
Funds and Fees

Collections:		
County Court Costs:		
Attorney Fees	\$4,691	
County Service Evaluation Fees	105,451	
El Paso Crime Stoppers	6,548	
Fines	2,200	
Waiver Speedy Trail	39,948	
346 EP Veterans Court Program	5,987	
Total County Court Costs		\$164,825
State Court Costs:		
Compensation to Victims of Crime Fund	1,579	
DNA Testing Fees	4,872	
Sex Offender Fees	3,629	
Total State Court Costs		10,080
<u>City Court Cost</u>		
EPPD Lab Fees	18,589	18,589
Adult Probation Funds:		
Administrative Fees	48,442	
Drug Court PGM 243 rd Drug Cases	12,512	
PR Bond Occupational Lic Interlock Fees	6,938	
SAFPF Program Fees	14,446	
UA Lab Testing Fees	491	
Pre-trial Intervention Program Fees	432,159	
PR Probation Fees	1,639,242	
Total Adult Probation Funds		2,154,230
Restitution Funds:		
Restitution	764,876	764,876
Total Collections		\$3,112,600
Disbursements:		
Adult Probation Funds	\$2,154,230	
County	164,825	
Restitution Recipients	764,876	
State	10,080	
City	18,589	
Total Disbursements		\$3,112,600

County of El Paso, Texas EPC CSCD Magdalena Morales-Aina, Director October 1, 2019 through September 30, 2020

Funds and Fees

	County Court Costs	State Court Costs	Adult Probation Funds	Restitution	City	Totals
_						
October	\$13,620	\$1,307	\$180,103	\$58,649	\$2,072	\$255,751
November	10,410	974	167,447	70,076	1,884	250,791
December	15,475	825	164,233	52,902	1,676	235,111
January	15,167	727	202,952	58,991	1,487	279,324
February	26,804	651	219,132	88,239	2,867	337,693
March	12,746	608	160,807	52,863	1,961	228,985
April	8,721	15	61,339	23,532	450	94,057
May	25,229	788	244,511	73,924	670	345,122
June	13,596	990	195,743	70,610	1,230	282,169
July	7,189	839	190,945	61,229	1,705	261,907
August	10,036	1,266	181,825	97,911	1,493	292,531
September	5,832	1,090	185,193	55,950	1,094	249,159
_						
TOTALS	\$164,825	\$10,080	\$2,154,230	\$764,876	\$18,589	\$3,112,600

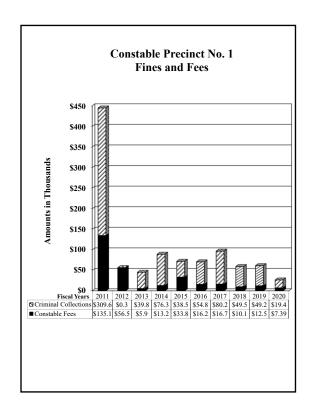


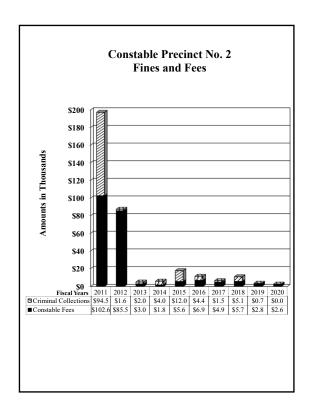
County of El Paso, Texas Constables - All Precincts October 1, 2019 through September 30, 2020

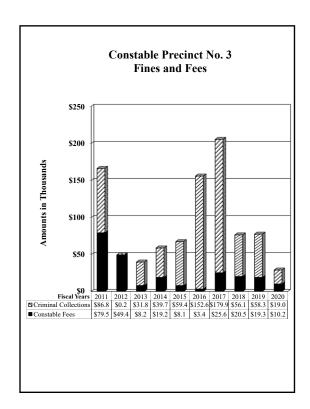
Fines and Fees

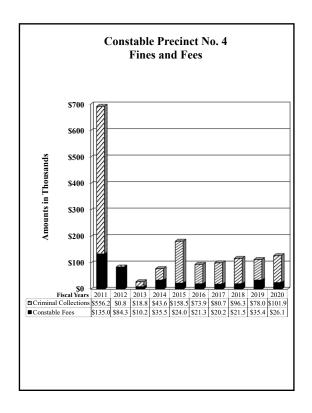
Collections:									
By Justice of the Peace	TD.4	****		****	****	TO C.	TD (4	***	
Criminal Fines and Fees (1)	JP1	JP2	JP3	JP4	JP5	JP6-1	JP6-2	JP7	Total
Oscar Ugarte, Precinct No. 1	\$3,677		\$817	\$1,246	\$2,502	\$408	\$409	\$10,338	\$19,397
Jeremiah M. Haggerty, Precinct No. 2 Hector J. Bernal, Precinct No. 3	3,579		4,070	3,641	731		488	6,476	18,985
Luis Aguilar, Precinct No. 4	4,813		6,088	63,960	2,703	1,359	9,308	13,686	101,917
Manny Lopez, Precinct No. 5	4,813		0,088	03,900	26,505	1,339	1,492	13,080	28,664
Javier Garcia, Precinct No. 6	1,194		3,741	15,920	8,282	42,570	15,329	4,629	91,665
Angie Sommers, Precinct No. 7	1,043		408	2,803	409	42,570	3,286	47,077	55,026
Total Misdemeanors	14,973		15,124	87,570	41,132	44,337	30,312	82,206	315,654
Total Misdefications	17,773		13,124	67,570	41,132	44,557	30,312	02,200	313,034
By Justice of the Peace for Constables Constable Warrant Fees Criminal									
Oscar Ugarte, Precinct No. 1	6,656	\$5	10	60	25	19	5	10	6,790
Jeremiah M. Haggerty, Precinct No. 2		581					10		591
Hector J. Bernal, Precinct No. 3			7,855						7,855
Luis Aguilar, Precinct No. 4	97	23	23	22,272		49		180	22,644
Manny Lopez, Precinct No. 5	5			3	7,308				7,316
Javier Garcia, Precinct No. 6		5	20	22	5	20,422	15,892		36,366
Angie Sommers, Precinct No. 7	30	55	35	5	4			12,184	12,313
Total Misdemeanors	6,788	669	7,943	22,362	7,342	20,490	15,907	12,374	93,875
Civil and Small Claims	69,780	106,922	62,070	88,551	79,631	37,605	26,410	33,750	504,719
Total	\$91,541	\$107,591	\$85,137	\$198,483	\$128,105	\$102,432	\$72,629	\$128,330	\$914,248
Foreign Civil Oscar Ugarte, Precinct No. 1 Jeremiah M. Haggerty, Precinct No. 2 Hector J. Bernal, Precinct No. 3 Luis Aguilar, Precinct No. 4 Manny Lopez, Precinct No. 5 Javier Garcia, Precinct No. 6 Angie Sommers, Precinct No. 7 Total Foreign Civil								_ _ _	\$600 2,004 2,337 3,422 1,670 1,665 200 11,898
Disbursements: To County Treasury Total Disbursements								_	\$926,146

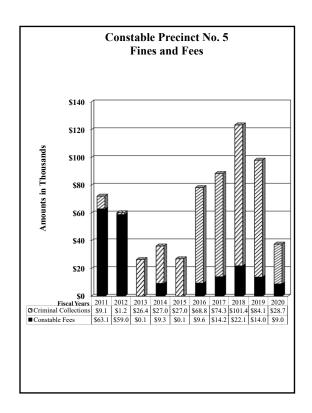
⁽¹⁾ Criminal fines and fees exclude warrant fees, which are reflected separately in this table and in the graphs that follow.

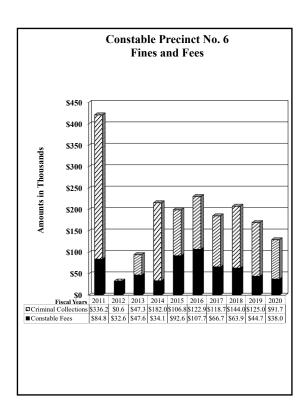


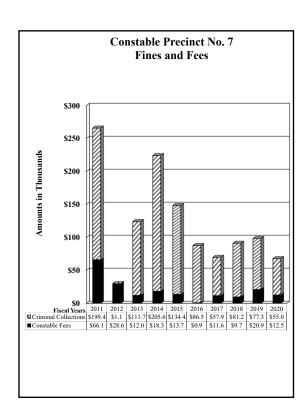












County of El Paso, Texas Justice of the Peace - All Precincts October 1, 2019 and September 30, 2020

Fines and Fees

Collections:	
Misdemeanor Fees:	\$500
Canutillo Independent School District (Truancy) Child Abuse Prevention Fees	\$300 42
Child Restraint Fees	1
Child Safety Fund	839
Clint Independent School District (Truancy)	320
Collection Agency Fees	(5,537)
Compensation to Victims of Crime Fund	348
Consolidated Court Costs	450,301
Correctional Management Institute of Texas	7
County Traffic Fees	15,660
County Truancy Prevention and Diversion Fund	14,981
Courthouse Security	43,738
Criminal Justice Planning Fund	10
El Paso Academy East (Truancy)	100
El Paso Academy West (Truancy)	5
El Paso Independent School District (Truancy)	200
Fabens Independent School District (Truancy)	216
Failure to Appear-County	28
Failure to Appear-Omni	43
Failure to Appear-State	142
Fines	1,591,247
Forfeiture and Fines	50
Fugitive Apprehension Fund	102
General Revenue Fund	6
Indigent Defense Fees	21,041
Jury Service Fees	42,519
Justice and Court Personnel Training Fund	41
Justice Court Building Security Fund	11,148
Justice Court Consolidated Court Costs	169,923
Justice Court Courthouse Security Fee	3,370
Justice Court Technology Fund	55,339
Justice Fees (Admin.)	93,026
Juvenile Case Management Fund	53,068
Juvenile Crime and Delinquency	9
Law Enforcement Education Fund	6
Local Traffic Fine	5,215
Returned Check Fees	60
San Elizario Independent School District (Truancy)	137
Seatbelt Violations Fines	12,048
Socorro Independent School District (Truancy)	693
Special Expense Fees	147,918
State Traffic Fees	280,813
State Truancy Prevention and Diversion Fund	9,986
Support of the Judiciary Fund-County	6,326
Support of the Judiciary Fund-State	56,895
Texas Law Enforcement Officer Fund (TLEOF)	466
Time Payment Fees	78,883
Truancy Fines (School Districts)	3,646
Truancy Prevention and Diversion Fee	13,813
Ysleta Independent School District (Truancy)	332

(continued)

\$3,180,070

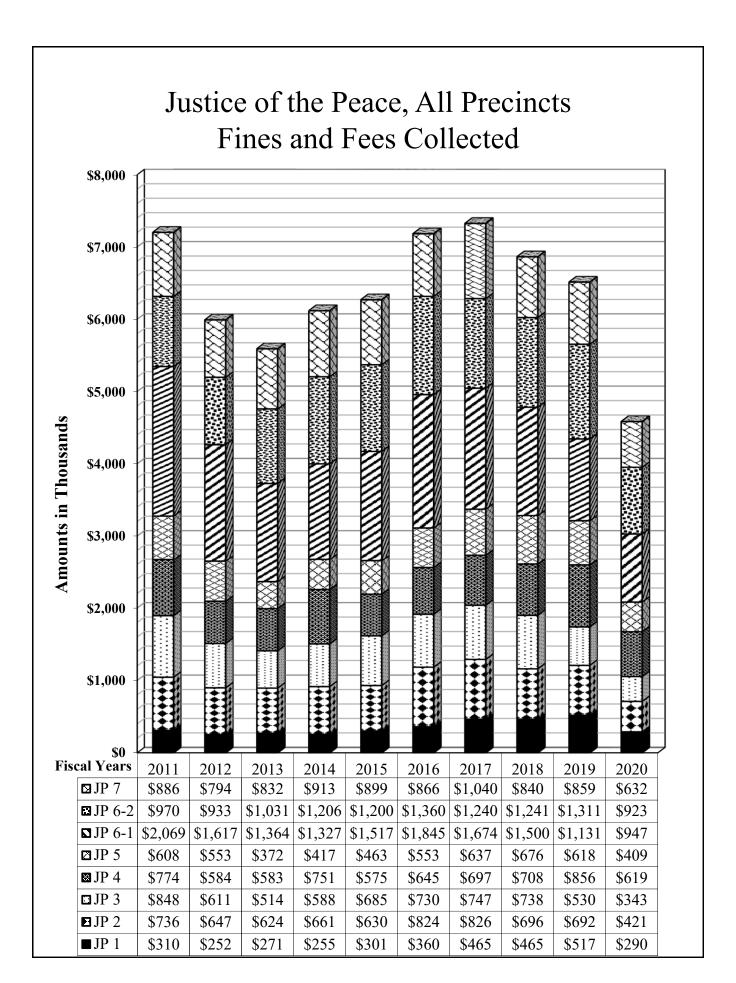
County of El Paso, Texas Justice of the Peace - All Precincts October 1, 2019 and September 30, 2020

Fines and Fees

Arrest Fees:		
Animal Control	\$15	
Arrest Fees- Other	570	
Canutillo Independent School District	57	
Clint Independent School District	23	
Constable Pct 1 Constable Pct 2	6,790	
	591	
Constable Pct 3 Constable Pct 4	7,855	
Constable Pct 4 Constable Pct 5	22,644 7,316	
Constable Pct 5 Constable Pct 6	36,366	
Constable Pct 7	12,313	
Department of Public Safety	17,851	
El Paso Independent School District	2,879	
El Paso Sheriff's Office	31,798	
Fabens Independent School District	13	
San Elizario Independent School District	11	
Socorro Independent School District	1,126	
Texas Parks and Wildlife	273	
Texas Parks and Wildlife Fines	2,526	
University of Texas at El Paso	237	
Ysleta Independent School District	42	\$151,296
Total Misdemeanor and Arrest Fees		3,331,366 (1)
Civil Cases:		-,, (-)
Constable Fees	\$504,719	
Judicial and Court Personnel Training Fees	78,432	
Jury Fees	1,386	
Justice Fees	417,325	
Legal Service Fees	94,112	
State eFiling System Fund	156,853	1,252,827
	<u> </u>	
Total Collections		\$4,584,193
D' 1		
Disbursements to:	¢570	
Arrest Fees- Other Collection Agency	\$570 (5.537)	
	(5,537)	
County of El Paso El Paso Independent School District	3,096,637	
*	2,879	
OMNI Socorro Independent School District	43 1,126	
State of Texas	1,468,471	
Ysleta Independent School District	1,400,471	\$4,564,231
i sieta independent School District	42	\$4,304,231
Truancy:		
Canutillo Independent School District	\$500	
Clint Independent School District	320	
El Paso Academy East	100	
El Paso Academy West	5	
El Paso Independent School District	200	
Fabens Independent School District	216	
San Elizario Independent School District	137	
Socorro Independent School District	693	
Truancy Fines (School Districts)	3,646	
Truancy Prevention and Diversion Fee	13,813	
Ysleta Independent School District	332	19,962
Total Dichursoments		¢4 504 102
Total Disbursements		\$4,584,193

(concluded)

^{(1):} Of the \$3,331,365 in misdemeanor and arrest fees, the Financial Recovery Division collected \$586,781 and Sheriff Department \$5,570.



County of El Paso, Texas Justice of the Peace - Precinct No. 1 Judge Robert Pearson October 1, 2019 to September 30, 2020

Fines and Fees

Misdemeanor Fees:		
Consolidated Court Costs	\$16,762	
County Traffic Fees	772	
County Truancy Prevention and Diversion Fund	405	
Courthouse Security	1,581	
Fines	73,623	
Indigent Defense Fees	795	
Jury Service Fees	1,603	
Justice Court Building Security Fund	413	
Justice Court Consolidated Court Costs	5,766	
Justice Court Courthouse Security Fee	113	
Justice Court Technology Fund	2,020 3,212	
Justice Fees (Admin.) Juvenile Case Management Fund	2,064	
Local Traffic Fine	211	
Seatbelt Violations Fines	956	
Special Expense Fees	9,855	
State Traffic Fees	12,276	
State Truancy Prevention and Diversion Fund	405	
Support of the Judiciary Fund-County	238	
Support of the Judiciary Fund-State	2,154	
Texas Law Enforcement Officer Fund (TLEOF)	23	
Time Payment Fees	1,410	
Truancy Prevention and Diversion Fee	465	\$137,122
Arrest Fees:		
Arrest Fees- Other	14	
Constable Pct 1	6,656	
Constable Pct 4	97	
Constable Pct 5	5	
Constable Pct 7	30	
Department of Public Safety	887	
El Paso Independent School District	423	
El Paso Sheriff's Office	167	
Texas Parks and Wildlife	30	
Texas Parks and Wildlife Fines	105	
University of Texas at El Paso	237	8,651
Total Misdemeanor and Arrest Fees		145,773 (1)
Civil Cases:		
Constable Fees	69,780	
Judicial and Court Personnel Training Fees	7,970	
Jury Fees	352	
Justice Fees	40,989	
Legal Service Fees	9,564	
State eFiling System Fund	15,940	144,595
Total Collections	=	\$290,368
Disbursements to:		
Arrest Fees- Other	\$14	
County of El Paso	212,412	
El Paso Independent School District	423	
State of Texas	77,054	\$289,903
Truancy:		
Truancy Prevention and Diversion Fee	465	465
Total Disbursements		\$290,368
	=	

⁽¹⁾ Of the \$145,773 in misdemeanor and arrest fees, the Financial Recovery Division collected \$14,792 and the Sheriff's Department collected \$73.

County of El Paso, Texas Justice of the Peace - Precinct No. 2 Judge Brian J. Haggerty October 1, 2019 through September 30, 2020

Fines and Fees

W. I. F.		
Misdemeanor Fees: Child Safety Fund	\$92	
Collection Agency Fees	(212)	
Compensation to Victims of Crime Fund	47	
Consolidated Court Costs Correctional Management Institute of Texas	25,439	
County Traffic Fees	1,065	
County Truancy Prevention and Diversion Fund	613	
Courthouse Security	2,439	
El Paso Independent School District (Truancy) Failure to Appear-County	50 8	
Failure to Appear-County Failure to Appear-OMNI	13	
Failure to Appear-State	42	
Fines	119,343	
Fugitive Apprehension Fund	16	
Indigent Defense Fees Jury Service Fees	1,246 2,512	
Justice and Court Personnel Training Fund	6	
Justice Court Building Security Fund	641	
Justice Court Consolidated Court Costs	8,494	
Justice Court Courthouse Security Fee Justice Court Technology Fund	167 3,109	
Justice Fees (Admin.)	3,172	
Juvenile Case Management Fund	3,162	
Juvenile Crime and Delinquency	1	
Local Traffic Fine	275	
Seatbelt Violations Fines State Traffic Fees	498 16,694	
State Truancy Prevention and Diversion Fund	583	
Support of the Judiciary Fund-County	374	
Support of the Judiciary Fund-State	3,369	
Texas Law Enforcement Officer Fund (TLEOF)	30	
Time Payment Fees Truancy Fines (School Districts)	882 300	
Truancy Prevention and Diversion Fee	685	
Ysleta Independent School District (Truancy)	50	\$195,206
Arrest Fees:		
Arrest Fees- Other	50	
Constable Pct 1	5	
Constable Pct 2 Constable Pct 4	581	
Constable Pct 4 Constable Pct 6	23 5	
Constable Pct 7	55	
Department of Public Safety	2,167	
El Paso Independent School District	575	
El Paso Sheriff's Office Socorro Independent School District	467 5	
Texas Parks and Wildlife Fines	35	
Ysleta Independent School District	6	3,974
	<u> </u>	400 400 (4)
Total Misdemeanor and Arrest Fees		199,180 (1)
Civil Cases:		
Constable Fees	106,922	
Judicial and Court Personnel Training Fees	12,212	
Jury Fees Justice Fees	154 63,095	
Legal Service Fees	14,654	
State eFiling System Fund	24,423	221,460
Total Collections		\$420,640
- La Concondi	=	\$ 120,040
Disbursements to:		
Arrest Fees- Other Collection Agency	\$50 (212)	
County of El Paso	305,512	
El Paso Independent School District	575	
OMNI	13	
Socorro Independent School District	5	
State of Texas	113,606	
Ysleta Independent School District	6	\$419,555
Truancy:		
El Paso Independent school District Truancy Fines (School Districts)	50 300	
Truancy Prevention and Diversion Fee	685	
Ysleta Independent School District	50	1,085
		· ·
Total Disbursements		\$420,640
	=	

⁽¹⁾ Of the \$199,180 in misdemeanor and arrest fees, the Financial Recovery Division collected (\$2,647) and the Sheriff's Department collected \$0.

County of El Paso, Texas Justice of the Peace - Precinct No. 3 Judge Josh Herrera October 1, 2019 to September 30, 2020

Fines and Fees

Misdemeanor Fees:		
Child Safety Fund	\$60	
Collection Agency Fees	(760)	
Compensation to Victims of Crime Fund	15	
Consolidated Court Costs	21,265	
County Traffic Fees	1,017	
County Truancy Prevention and Diversion Fund Courthouse Security	710 1,960	
El Paso Independent School District (Truancy)	1,960	
Fines	116,183	
Indigent Defense Fees	1,040	
Jury Service Fees	2,091	
Justice Court Building Security Fund	559	
Justice Court Consolidated Court Costs	3,915	
Justice Court Courthouse Security Fee	94	
Justice Court Technology Fund	2,537	
Justice Fees (Admin.)	3,615	
Juvenile Case Management Fund	2,745	
Local Traffic Fine	110	
Seatbelt Violations Fines Special Expense Fees	375 722	
State Traffic Fees	13,821	
State Truancy Prevention and Diversion Fund	525	
Support of the Judiciary Fund-County	311	
Support of the Judiciary Fund-State	2,797	
Texas Law Enforcement Officer Fund (TLEOF)	28	
Time Payment Fees	4,970	
Truancy Fines (School Districts)	476	
Truancy Prevention and Diversion Fee	386	\$181,717
Arrest Fees:	100	
Arrest Fees- Other Constable Pct 1	190 10	
Constable Pct 3	7,855	
Constable Pct 4	23	
Constable Pct 6	20	
Constable Pct 7	35	
Department of Public Safety	639	
El Paso Independent School District	1,592	
El Paso Sheriff's Office	117	
Texas Parks and Wildlife	31	
Texas Parks and Wildlife Fines	1,186	11,698
Total Misdemeanor and Arrest Fees		193,415 (1)
<u>Civil Cases:</u>		
Constable Fees	62,070	
Judicial and Court Personnel Training Fees	9,360	
Jury Fees Justice Fees	286 47,842	
Legal Service Fees	11,226	
State eFiling System Fund	18,720	149,504
Total Collections	·	\$342,919
P.I.		
Disbursements to:	6100	
Arrest Fees- Other	\$190	
Collection Agency County of El Paso	(760) 249,694	
El Paso Independent School District	1,592	
State of Texas	91,191	\$341,907
	· /·	. /-
Truancy:	150	
El Paso Independent School District Truancy Fines (School Districts)	150 476	
Truancy Prevention and Diversion Fee	386	1,012
Total Disbursements		\$342,919

⁽¹⁾ Of the \$193,414 in misdemeanor and arrest fees, the Financial Recovery Division collected \$52,496 and the Sheriff's Department collected \$56.

County of El Paso, Texas Justice of the Peace - Precinct No. 4 Judge Rebeca Bustamante October 1, 2019 to September 30, 2020

Fines and Fees

Misdemeanor Fees: Child Abuse Prevention Fees	\$9	
Child Safety Fund	279	
Collection Agency Fees	(177)	
Compensation to Victims of Crime Fund	162	
Consolidated Court Costs Correctional Management Institute of Texas	47,471 4	
County Traffic Fees	2,285	
County Truancy Prevention and Diversion Fund	1,102	
Courthouse Security	4,236	
Criminal Justice Planning Fund El Paso Academy East (Truancy)	5 100	
Fines	215,896	
Fugitive Apprehension Fund	52	
General Revenue Fund	3 2,349	
Indigent Defense Fees Jury Service Fees	2,349 4,747	
Justice and Court Personnel Training Fund	21	
Justice Court Building Security Fund	1,187	
Justice Court Consolidated Court Costs	10,782 212	
Justice Court Courthouse Security Fee Justice Court Technology Fund	5,465	
Justice Fees (Admin.)	8,528	
Juvenile Case Management Fund	5,937	
Juvenile Crime and Delinquency Law Enforcement Education Fund	5 2	
Local Traffic Fine	306	
Seatbelt Violations Fines	1,558	
Socorro Independent School District (Truancy)	500	
Special Expense Fees State Traffic Fees	1,619 31,907	
State Truancy Prevention and Diversion Fund	1,102	
Support of the Judiciary Fund-County	709	
Support of the Judiciary Fund-State	6,365	
Texas Law Enforcement Officer Fund (TLEOF) Time Payment Fees	63 4,769	
Truancy Fines (School Districts)	900	
Truancy Prevention and Diversion Fee	869	
Ysleta Independent School District (Truancy)	50	\$361,379
Arrest Fees:		
Arrest Fees- Other	35	
	35 60 22,272	
Arrest Fees- Other Constable Pct 1 Constable Pct 4 Constable Pct 5	60	
Arrest Fees- Other Constable Pct 1 Constable Pct 4 Constable Pct 5 Constable Pct 6	60 22,272 3 22	
Arrest Fees- Other Constable Pet 1 Constable Pet 4 Constable Pet 5 Constable Pet 5 Constable Pet 6 Constable Pet 7	60 22,272 3 22 5	
Arrest Fees- Other Constable Pct 1 Constable Pct 4 Constable Pct 5 Constable Pct 6	60 22,272 3 22	
Arrest Fees- Other Constable Pet 1 Constable Pet 4 Constable Pet 5 Constable Pet 6 Constable Pet 6 Constable Pet 7 Department of Public Safety El Paso Independent School District El Paso Sheriff's Office	60 22,272 3 22 5 2,186 88 2,575	
Arrest Fees- Other Constable Pct 1 Constable Pct 4 Constable Pct 5 Constable Pct 5 Constable Pct 7 Department of Public Safety El Paso Independent School District El Paso Spriffs Office Socorro Independent School District	60 22,272 3 22 5 2,186 88 2,575 478	27.500
Arrest Fees- Other Constable Pet 1 Constable Pet 4 Constable Pet 5 Constable Pet 6 Constable Pet 6 Constable Pet 7 Department of Public Safety El Paso Independent School District El Paso Sheriff's Office	60 22,272 3 22 5 2,186 88 2,575	27,739_
Arrest Fees- Other Constable Pct 1 Constable Pct 4 Constable Pct 5 Constable Pct 5 Constable Pct 7 Department of Public Safety El Paso Independent School District El Paso Spriffs Office Socorro Independent School District	60 22,272 3 22 5 2,186 88 2,575 478	27,739_ 389,118_(1)
Arrest Fees- Other Constable Pet 1 Constable Pet 4 Constable Pet 5 Constable Pet 5 Constable Pet 6 Constable Pet 7 Department of Public Safety El Paso Independent School District El Paso Sheriff's Office Socorro Independent School District Ysleta Independent School District Total Misdemeanor and Arrest Fees	60 22,272 3 22 5 2,186 88 2,575 478	
Arrest Fees- Other Constable Pet 1 Constable Pet 4 Constable Pet 5 Constable Pet 5 Constable Pet 6 Constable Pet 7 Department of Public Safety El Paso Independent School District El Paso Sheriff's Office Socorro Independent School District Ysleta Independent School District Total Misdemeanor and Arrest Fees <u>Civil Cases:</u>	60 22,272 3 22 5 2,186 88 2,575 478	
Arrest Fees- Other Constable Pet 1 Constable Pet 4 Constable Pet 5 Constable Pet 5 Constable Pet 6 Constable Pet 7 Department of Public Safety El Paso Independent School District El Paso Sheriff's Office Socorro Independent School District Ysleta Independent School District Total Misdemeanor and Arrest Fees	60 22,272 3 22 5 2,186 88 2,575 478	
Arrest Fees- Other Constable Pet 1 Constable Pet 4 Constable Pet 5 Constable Pet 5 Constable Pet 7 Department of Public Safety El Paso Independent School District El Paso Sheriff's Office Socorro Independent School District Ysleta Independent School District Total Misdemeanor and Arrest Fees Civil Cases: Constable Fees Judicial and Court Personnel Training Fees Jury Fees	60 22,272 3 22 5 2,186 88 2,575 478 15	
Arrest Fees- Other Constable Pet 1 Constable Pet 2 Constable Pet 5 Constable Pet 5 Constable Pet 6 Constable Pet 7 Department of Public Safety El Paso Independent School District El Paso Sheriffs Office Socorro Independent School District Ysleta Independent School District Total Misdemeanor and Arrest Fees Civil Cases: Constable Fees Judicial and Court Personnel Training Fees Jury Fees Justice Fees	60 22,272 3 22 5 2,186 88 2,575 478 15	
Arrest Fees- Other Constable Pet 1 Constable Pet 4 Constable Pet 5 Constable Pet 5 Constable Pet 6 Constable Pet 7 Department of Public Safety El Paso Independent School District El Paso Sheriff's Office Socorro Independent School District Ysleta Independent School District Total Misdemeanor and Arrest Fees Civil Cases: Constable Fees Judicial and Court Personnel Training Fees Justice Fees Lustice Fees Legal Service Fees	60 22,272 3 22 5 2,186 88 2,575 478 15 88,551 15,230 198 77,068 18,276	389,118 (1)
Arrest Fees- Other Constable Pet 1 Constable Pet 4 Constable Pet 5 Constable Pet 5 Constable Pet 6 Constable Pet 7 Department of Public Safety Ell Paso Independent School District El Paso Sheriff's Office Socorro Independent School District Ysleta Independent School District Total Misdemeanor and Arrest Fees Civil Cases: Constable Fees Judicial and Court Personnel Training Fees Jury Fees Justice Fees Legal Service Fees State eFiling System Fund	60 22,272 3 22 5 2,186 88 2,575 478 15	
Arrest Fees- Other Constable Pet 1 Constable Pet 4 Constable Pet 5 Constable Pet 5 Constable Pet 6 Constable Pet 7 Department of Public Safety El Paso Independent School District El Paso Sheriff's Office Socorro Independent School District Ysleta Independent School District Total Misdemeanor and Arrest Fees Civil Cases: Constable Fees Judicial and Court Personnel Training Fees Justice Fees Lustice Fees Legal Service Fees	60 22,272 3 22 5 2,186 88 2,575 478 15 88,551 15,230 198 77,068 18,276	389,118 (1)
Arrest Fees- Other Constable Pet 1 Constable Pet 2 Constable Pet 5 Constable Pet 5 Constable Pet 6 Constable Pet 7 Department of Public Safety El Paso Independent School District El Paso Sheriffs Office Socorro Independent School District Ysleta Independent School District Total Misdemeanor and Arrest Fees Civil Cases: Constable Fees Judicial and Court Personnel Training Fees Jury Fees Justice Fees Legal Service Fees State eFiling System Fund Total Collections	60 22,272 3 22 5 2,186 88 2,575 478 15 88,551 15,230 198 77,068 18,276	389,118 (1) 229,783
Arrest Fees- Other Constable Pet 1 Constable Pet 4 Constable Pet 5 Constable Pet 5 Constable Pet 6 Constable Pet 7 Department of Public Safety Ell Paso Independent School District El Paso Sheriff's Office Socorro Independent School District Ysleta Independent School District Total Misdemeanor and Arrest Fees Civil Cases: Constable Fees Judicial and Court Personnel Training Fees Jury Fees Justice Fees Legal Service Fees State eFiling System Fund Total Collections Disbursements to:	60 22,272 3 22 5 2,186 88 2,575 478 15 88,551 15,230 198 77,068 18,276 30,460	389,118 (1) 229,783
Arrest Fees- Other Constable Pet 1 Constable Pet 2 Constable Pet 5 Constable Pet 5 Constable Pet 6 Constable Pet 7 Department of Public Safety El Paso Independent School District El Paso Sheriffs Office Socorro Independent School District Ysleta Independent School District Total Misdemeanor and Arrest Fees Civil Cases: Constable Fees Judicial and Court Personnel Training Fees Jury Fees Justice Fees Legal Service Fees State eFiling System Fund Total Collections	60 22,272 3 22 5 2,186 88 2,575 478 15 88,551 15,230 198 77,068 18,276	389,118 (1) 229,783
Arrest Fees- Other Constable Pet 1 Constable Pet 4 Constable Pet 5 Constable Pet 5 Constable Pet 6 Constable Pet 7 Department of Public Safety Ell Paso Independent School District El Paso Sheriff's Office Socorro Independent School District Ysleta Independent School District Total Misdemeanor and Arrest Fees Civil Cases: Constable Fees Judicial and Court Personnel Training Fees Jury Fees Justice Fees Legal Service Fees State eFiling System Fund Total Collections Disbursements to: Arrest Fees- Other Collection Agency County of El Paso	60 22,272 3 22 5 2,186 88 2,575 478 15 88,551 15,230 198 77,068 18,276 30,460	389,118 (1) 229,783
Arrest Fees- Other Constable Pet 1 Constable Pet 2 Constable Pet 5 Constable Pet 5 Constable Pet 6 Constable Pet 7 Department of Public Safety El Paso Independent School District El Paso Sheriff's Office Socorro Independent School District Ysleta Independent School District Total Misdemeanor and Arrest Fees Civil Cases: Constable Fees Judicial and Court Personnel Training Fees Jury Fees Justice Fees Legal Service Fees State eFiling System Fund Total Collections Disbursements to: Arrest Fees- Other Collection Agency County of El Paso El Paso Independent School District	60 22,272 3 22 5 2,186 88 2,575 478 15 15 88,551 15,230 198 77,068 18,276 30,460	229,783 (1)
Arrest Fees- Other Constable Pet 1 Constable Pet 2 Constable Pet 5 Constable Pet 5 Constable Pet 6 Constable Pet 7 Department of Public Safety El Paso Independent School District El Paso Sheriff s Office Socorro Independent School District Ysleta Independent School District Total Misdemeanor and Arrest Fees Civil Cases: Constable Fees Judicial and Court Personnel Training Fees Jury Fees Justice Fees Legal Service Fees State eFiling System Fund Total Collections Disbursements to: Arrest Fees- Other Collection Agency County of El Paso El Paso Independent School District Socorro Independent School District	60 22,272 3 22 5 2,186 88 2,575 478 15 88,551 15,230 198 77,068 18,276 30,460 \$35 (177) 437,634 88 478	229,783 (1)
Arrest Fees- Other Constable Pet 1 Constable Pet 2 Constable Pet 5 Constable Pet 5 Constable Pet 6 Constable Pet 7 Department of Public Safety El Paso Independent School District El Paso Sheriff's Office Socorro Independent School District Ysleta Independent School District Total Misdemeanor and Arrest Fees Civil Cases: Constable Fees Judicial and Court Personnel Training Fees Jury Fees Justice Fees Legal Service Fees State eFiling System Fund Total Collections Disbursements to: Arrest Fees- Other Collection Agency County of El Paso El Paso Independent School District	60 22,272 3 22 5 2,186 88 2,575 478 15 15 88,551 15,230 198 77,068 18,276 30,460	229,783 (1)
Arrest Fees- Other Constable Pet 1 Constable Pet 5 Constable Pet 5 Constable Pet 6 Constable Pet 7 Department of Public Safety Ell Paso Independent School District El Paso Sheriff's Office Socorro Independent School District Ysleta Independent School District Total Misdemeanor and Arrest Fees Civil Cases: Constable Fees Judicial and Court Personnel Training Fees Jury Fees Justice Fees Legal Service Fees State eFiling System Fund Total Collections Disbursements to: Arrest Fees- Other Collection Agency County of El Paso El Paso Independent School District State of Texas Ysleta Independent School District	60 22,272 3 22 5 2,186 88 2,575 478 15 88,551 15,230 198 77,068 18,276 30,460 \$35 (177) 437,634 88 478 178,409	389,118 (1) 229,783 \$618,901
Arrest Fees- Other Constable Pet 1 Constable Pet 2 Constable Pet 5 Constable Pet 5 Constable Pet 6 Constable Pet 7 Department of Public Safety El Paso Independent School District El Paso Sheriff's Office Socorro Independent School District Ysleta Independent School District Total Misdemeanor and Arrest Fees Civil Cases: Constable Fees Judicial and Court Personnel Training Fees Jury Fees Justice Fees Legal Service Fees State eFiling System Fund Total Collections Disbursements to: Arrest Fees- Other Collection Agency County of El Paso El Paso Independent School District Socorro Independent School District State of Fleas Ysleta Independent School District Truancy:	60 22,272 3 22 5 2,186 88 2,575 478 15 88,551 15,230 198 77,068 18,276 30,460 \$35 (177) 437,634 88 478 178,409 15	389,118 (1) 229,783 \$618,901
Arrest Fees- Other Constable Pet 1 Constable Pet 5 Constable Pet 5 Constable Pet 6 Constable Pet 7 Department of Public Safety Ell Paso Independent School District El Paso Sheriff's Office Socorro Independent School District Ysleta Independent School District Total Misdemeanor and Arrest Fees Civil Cases: Constable Fees Judicial and Court Personnel Training Fees Jury Fees Justice Fees Legal Service Fees State eFiling System Fund Total Collections Disbursements to: Arrest Fees- Other Collection Agency County of El Paso El Paso Independent School District State of Texas Ysleta Independent School District	60 22,272 3 22 5 2,186 88 2,575 478 15 88,551 15,230 198 77,068 18,276 30,460 \$35 (177) 437,634 88 478 178,409	389,118 (1) 229,783 \$618,901
Arrest Fees- Other Constable Pet 1 Constable Pet 2 Constable Pet 5 Constable Pet 5 Constable Pet 6 Constable Pet 7 Department of Public Safety El Paso Independent School District El Paso Sheriffs Office Socorro Independent School District Ysleta Independent School District Total Misdemeanor and Arrest Fees Civil Cases: Constable Fees Judicial and Court Personnel Training Fees Jury Fees Justice Fees State eFiling System Fund Total Collections Disbursements to: Arrest Fees- Other Collection Agency County of El Paso El Paso Independent School District State of Texas Ysleta Independent School District State of Texas Ysleta Independent School District Truancy: El Paso Academy East Socorro Independent School District Truancy: Fines (School District)	60 22,272 3 22 5 2,186 88 2,575 478 15 88,551 15,230 198 77,068 18,276 30,460 \$35 (177) 437,634 88 478 178,409 15	389,118 (1) 229,783 \$618,901
Arrest Fees- Other Constable Pet 1 Constable Pet 5 Constable Pet 5 Constable Pet 6 Constable Pet 7 Department of Public Safety El Paso Independent School District El Paso Sheriff s Office Socorro Independent School District Ysleta Independent School District Total Misdemeanor and Arrest Fees Civil Cases: Constable Fees Judicial and Court Personnel Training Fees Justice Fees Legal Service Fees State eFiling System Fund Total Collections Disbursements to: Arrest Fees- Other Collection Agency County of El Paso El Paso Independent School District State of Texas Ysleta Independent School District State of Texas Ysleta Independent School District Truancy: El Paso Academy East Socorro Independent School District Truancy: El Paso Academy East Socorro Independent School District Truancy Fines (School District)	60 22,272 3 22 5 2,186 88 2,575 478 15 88,551 15,230 198 77,068 18,276 30,460 \$\$35 (177) 437,634 88 478 178,409 15 100 500 900 900 869	229,783 5618,901 \$616,482
Arrest Fees- Other Constable Pet 1 Constable Pet 2 Constable Pet 5 Constable Pet 5 Constable Pet 6 Constable Pet 7 Department of Public Safety El Paso Independent School District El Paso Sheriffs Office Socorro Independent School District Ysleta Independent School District Total Misdemeanor and Arrest Fees Civil Cases: Constable Fees Judicial and Court Personnel Training Fees Jury Fees Justice Fees State eFiling System Fund Total Collections Disbursements to: Arrest Fees- Other Collection Agency County of El Paso El Paso Independent School District State of Texas Ysleta Independent School District State of Texas Ysleta Independent School District Truancy: El Paso Academy East Socorro Independent School District Truancy: Fines (School District)	60 22,272 3 22 5 2,186 88 2,575 478 15 88,551 15,230 198 77,068 18,276 30,460 \$35 (177) 437,634 88 478 178,409 15	389,118 (1) 229,783 \$618,901
Arrest Fees- Other Constable Pet 1 Constable Pet 5 Constable Pet 5 Constable Pet 6 Constable Pet 7 Department of Public Safety El Paso Independent School District El Paso Sheriff s Office Socorro Independent School District Ysleta Independent School District Total Misdemeanor and Arrest Fees Civil Cases: Constable Fees Judicial and Court Personnel Training Fees Justice Fees Legal Service Fees State eFiling System Fund Total Collections Disbursements to: Arrest Fees- Other Collection Agency County of El Paso El Paso Independent School District State of Texas Ysleta Independent School District State of Texas Ysleta Independent School District Truancy: El Paso Academy East Socorro Independent School District Truancy: El Paso Academy East Socorro Independent School District Truancy Fines (School District)	60 22,272 3 22 5 2,186 88 2,575 478 15 88,551 15,230 198 77,068 18,276 30,460 \$\$35 (177) 437,634 88 478 178,409 15 100 500 900 900 869	229,783 5618,901 \$616,482

⁽¹⁾ Of the \$389,118 in misdemeanor and arrest fees, the Financial Recovery Division collected \$75,185 and the Sheriff's Department collected \$1,715.

County of El Paso, Texas Justice of the Peace - Precinct No. 5 Judge John Chatman October 1, 2019 to September 30, 2020

Fines and Fees

Misdemeanor Fees:		
Child Safety Fund	\$102	
Collection Agency Fees	(4,754)	
Consolidated Court Costs	25,281	
County Traffic Fees	777	
County Truancy Prevention and Diversion Fund	931	
Courthouse Security	2,302	
Fines	131,808	
Forfeiture and Fines	50	
Indigent Defense Fees	1,180	
Jury Service Fees	2,378	
Justice Court Building Security Fund Justice Court Consolidated Court Costs	623 7,244	
Justice Court Constituted Court Costs Justice Court Courthouse Security Fee	143	
Justice Court Technology Fund	2,936	
Justice Fees (Admin.)	3,750	
Juvenile Case Management Fund	2,959	
Local Traffic Fine	207	
Seatbelt Violations Fines	1,520	
Socorro Independent School District (Truancy)	5	
Special Expense Fees	844	
State Traffic Fees	12,830	
State Truancy Prevention and Diversion Fund	586	
Support of the Judiciary Fund-County	355	
Support of the Judiciary Fund-State	3,191	
Texas Law Enforcement Officer Fund (TLEOF)	23	
Time Payment Fees	4,234	
Truancy Fines (School Districts)	557	
Truancy Prevention and Diversion Fee	584	
Ysleta Independent School District (Truancy)	232	\$202,878
Arrest Fees:		
Arrest Fees- Other	35	
Constable Pct 1	25	
Constable Pct 5	7,308	
Constable Pct 6	5	
Constable Pct 7	4	
Department of Public Safety	1,947	
El Paso Independent School District	17	
El Paso Sheriff's Office	909	
Socorro Independent School District	228	
Texas Parks and Wildlife	27	
Texas Parks and Wildlife Fines	850	
Ysleta Independent School District	21	11,376
Total Misdemeanor and Arrest Fees		214,254 (1)
Civil Cases:		
Constable Fees	79,631	
Judicial and Court Personnel Training Fees	12,450	
Jury Fees	132	
Justice Fees	63,051	
Legal Service Fees	14,940	
State eFiling System Fund	24,890	195,094
Total Collections		\$409,348
Total Collections	•	3407,348
Disbursements to:		
Arrest Fees- Other	\$35	
Collection Agency	(4,754)	
County of El Paso	300,315	
El Paso Independent School District	17	
Socorro Independent School District	228	
State of Texas Ysleta Independent School District	112,108 21	\$407,970
•		,
Truancy:	5	
Socorro Independent School District	5	
Truancy Fines (School Districts) Truancy Prevention and Diversion Fee	557	
Ysleta Independent School District	584 232	1,378
1 siem independent School District		1,3/0
Total Disbursements		\$400.240
Total Disoursements	:	\$409,348

⁽¹⁾ Of the \$214,254 in misdemeanor and arrest fees, the Financial Recovery Division collected \$42,359 and the Sheriff's Department collected \$227.

County of El Paso, Texas Justice of the Peace - Precinct No. 6 Place 1 Judge Ruben Lujan October 1, 2019 to September 30, 2020

Fines and Fees

Misdemeanor Fees:		
Child Safety Fund	\$215	
Clint Independent School District (Truancy)	320	
Collection Agency Fees	8,009	
Consolidated Court Costs County Traffic Fees	113,918 3,268	
County Traine Pees County Truancy Prevention and Diversion Fund	3,054	
Courthouse Security	11,780	
Fabens Independent School District (Truancy)	216	
Fines	358,765	
Indigent Defense Fees Jury Service Fees	5,378 10,891	
Justice Court Building Security Fund	2,823	
Justice Court Consolidated Court Costs	55,310	
Justice Court Courthouse Security Fee	1,093	
Justice Court Technology Fund	14,799	
Justice Fees (Admin.)	30,133	
Juvenile Case Management Fund Local Traffic Fine	13,485 1,582	
San Elizario Independent School District (Truancy)	137	
Seatbelt Violations Fines	3,971	
Socorro Independent School District (Truancy)	188	
Special Expense Fees	65,978	
State Traffic Fees	68,008	
State Truancy Prevention and Diversion Fund Support of the Judiciary Fund-County	2,553 1,618	
Support of the Judiciary Fund-County Support of the Judiciary Fund-State	14,544	
Texas Law Enforcement Officer Fund (TLEOF)	96	
Time Payment Fees	34,100	
Truancy Fines (School Districts)	1,205	
Truancy Prevention and Diversion Fee	4,481	\$831,918
Arrest Fees:		
Animal Control	15	
Arrest Fees- Other	50	
Clint Independent School District	23	
Constable Pct 1 Constable Pct 4	19 49	
Constable Pct 4 Constable Pct 6	20,422	
Department of Public Safety	3,904	
El Paso Independent School District	8	
El Paso Sheriff's Office	10,118	
Fabens Independent School District	13	
San Elizario Independent School District	11	
Socorro Independent School District Texas Parks and Wildlife	298 75	
Texas Parks and Wildlife Fines	350	35,355
Texas Larks and Wilding Lines	350	33,333
Total Misdemeanor and Arrest Fees		867,273 (1)
Civil Cases:		
Constable Fees	37,605	
Judicial and Court Personnel Training Fees	4,465	
Jury Fees	44	
Justice Fees	23,562	
Legal Service Fees State eFiling System Fund	5,358 8,930	79,964
State of Iming System I and	03220	72,701
Total Collections	_	\$947,237
Disbursements to:		
Arrest Fees- Other	\$50	
Collection Agency	8,009	
County of El Paso	607,430	
El Paso Independent School District	8	
Socorro Independent School District State of Texas	298 324,895	\$940,690
State of Texas	324,893	\$940,690
Truancy:		
Clint Independent School District	320	
Fabens Independent School District San Elizario Independent School District	216 137	
Socorro Independent School District	188	
Truancy Fines (School Districts)	1,205	
Truancy Prevention and Diversion Fee	4,481	6,547
Total Disbursements		\$947,237
	_	-,

⁽¹⁾ Of the \$867,273 in misdemeanor and arrest fees, Financial Recovery Division collected \$240,386 and the Sheriff's Department collected \$329.

County of El Paso, Texas Justice of the Peace - Precinct No. 6 Place 2 Judge Enedina Nina Serna October 1, 2019 to September 30, 2020

Fines and Fees

Misdemeanor Fees:		
Child Restraint Fees	\$1	
Collection Agency Fees	(6,276)	
Consolidated Court Costs	129,340	
County Traffic Fees	3,942	
County Truancy Prevention and Diversion Fund	6,281	
Courthouse Security	12,807	
Fines	295,508	
Indigent Defense Fees	5,734	
Jury Service Fees	11,581	
Justice Court Building Security Fund	3,161	
Justice Court Consolidated Court Costs	55,768	
Justice Court Courthouse Security Fee	1,100	
Justice Court Technology Fund	16,044	
Justice Fees (Admin.)	24,718	
Juvenile Case Management Fund	14,360	
Local Traffic Fine	1,845	
Seatbelt Violations Fines	1,759	
Special Expense Fees	63,139	
State Traffic Fees	82,543	
State Truancy Prevention and Diversion Fund	2,625	
Support of the Judiciary Fund-County	1,720	
Support of the Judiciary Fund-State	15,484	
Texas Law Enforcement Officer Fund (TLEOF)	124	
Time Payment Fees	18,516	
Truancy Prevention and Diversion Fee	4,507	\$766,331
Arrest Fees:		
Arrest Fees- Other	65	
Constable Pct 1	5	
Constable Pct 2	10	
Constable Pct 6	15,892	
Department of Public Safety	4,864	
El Paso Sheriff's Office	10,611	
Socorro Independent School District	117	
Texas Parks and Wildlife		31,584
Total Misdemeanor and Arrest Fees		797,915 (1)
Civil Cases:		
Constable Fees	26,410	
Judicial and Court Personnel Training Fees	10,695	
Jury Fees	44	
Justice Fees	53,758	
Legal Service Fees	12,834	
State eFiling System Fund	21,390	125,131
Total Collections	=	\$923,046
Disbursements to:		
Arrest Fees- Other	\$65	
Collection Agency	(6,276)	
County of El Paso	550,786	
Socorro Independent School District	117	
State of Texas	373,847	\$918,539
Truancy:		
Truancy Prevention and Diversion Fee	4,507	4,507
Total Disbursements		\$022.046
1 out Disoutsements	=	\$923,046

⁽¹⁾ Of the \$797,915 in misdemeanor and arrest fees, the Financial Recovery Division collected \$55,912 and the Sheriff's Department collected \$1,950.

County of El Paso, Texas Justice of the Peace - Precinct No. 7 Judge Stephanie Frietze October 1, 2019 to September 30, 2020

Fines and Fees

Mindomona Food		
Misdemeanor Fees: Canutillo Independent School District (Truancy)	\$500	
Child Abuse Prevention Fees	33	
Child Safety Fund	91	
Collection Agency Fees	(1,367)	
Compensation to Victims of Crime Fund Consolidated Court Costs	124 70,825	
Correctional Management Institute of Texas	70,825	
County Traffic Fees	2,534	
County Truancy Prevention and Diversion Fund	1,885	
Courthouse Security	6,633	
Criminal Justice Planning Fund	5	
El Paso Academy West (Truancy)	5	
Failure to Appear-County	20 30	
Failure to Appear-OMNI	100	
Failure to Appear-State Fines	280,121	
Fugitive Apprehension Fund	34	
General Revenue Fund	3	
Indigent Defense Fees	3,319	
Jury Service Fees	6,716	
Justice and Court Personnel Training Fund	14	
Justice Court Building Security Fund	1,741	
Justice Court Consolidated Court Costs	22,644	
Justice Court Courthouse Security Fee Justice Court Technology Fund	448 8,429	
Justice Fees (Admin.)	15,898	
Juvenile Case Management Fund	8,356	
Juvenile Crime and Delinquency	3	
Law Enforcement Education Fund	4	
Local Traffic Fine	679	
Returned Check Fees	60	
Seatbelt Violations Fines	1,411	
Special Expense Fees State Traffic Fees	5,761 42,734	
State Truancy Prevention and Diversion Fund	1,607	
Support of the Judiciary Fund-County	1,001	
Support of the Judiciary Fund-State	8,991	
Texas Law Enforcement Officer Fund (TLEOF)	79	
Time Payment Fees	10,002	
Truancy Fines (School Districts)	208	
Truancy Prevention and Diversion Fee	1,836	\$503,519
Arrest Fees:		
Arrest Fees- Other	131	
Canutillo Independent School District	57	
Constable Pct 1 Constable Pct 4	10 180	
Constable Pct 7	12,184	
Department of Public Safety	1.257	
El Paso Independent School District	176	
El Paso Sheriff's Office	6,834	
Texas Parks and Wildlife	90	20,919
T-t-126-d		524 429 (1)
Total Misdemeanor and Arrest Fees		524,438 (1)
Civil Cases:		
Constable Fees	33,750	
Judicial and Court Personnel Training Fees	6,050	
Jury Fees	176	
Justice Fees	47,960 7,260	
Legal Service Fees State eFiling System Fund	12,100	107,296
State of thing System Fund	12,100	107,290
Total Collections		\$631,734
Dishuseaments to:		
Disbursements to: Arrest Fees- Other	\$131	
Collection Agency	(1,367)	
County of El Paso	432,855	
El Paso Independent School District	176	
OMNI	30	
State of Texas	197,360	\$629,185
Truopore		
Truancy:		
Canutillo Independent School District	500	
Canutillo Independent School District El Paso Academy West	500 5	
El Paso Academy West	5	2,549
El Paso Academy West Truancy Fines (School Districts)	5 208	2,549
El Paso Academy West Truancy Fines (School Districts)	5 208	2,549 \$631,734

⁽¹⁾ Of the \$524,438 in misdemeanor and arrest fees, the Financial Recovery Division collected \$108,298 and the Sheriff's Department collected \$1,220.

