

Friendly Kitchen - Congregate 2008

Prepared for Compass Group North American Division by: Custom Survey Solutions Inc. 205 McLeod Street · P.O. Box 312 Big Timber, MT 59011 406-932-6565 · 406-932-5876 (Fax) www.customsurveys.biz



Friendly Kitchen - Congregate

Number Surveyed: 376 2008

Questionnaire

| Senic Custor Marking Instructio · Use No. 2 pencil o Correct Mark: | mer S ms: or blue or b | <i>urve</i> black in | гy | ly. | Your satisfaction with your meals is essential to our business. To help us serve you better, please indicate our performance in the following areas. Instructions: Fill in one oval to the right of the statement that best describes your satisfaction with the item. Thank you for your participation! Meal Site: | | | | | | | |
|--|------------------------------|-----------------------------|---------------------|---------------------|--|--|--|--|--|--|--|--|
| Main Dish Variety | Excellent O | Very Good O | Good O | Fair O | Poor O | Overall quality Excellent Good Good Fair P of food O O O O | | | | | | |
| Appearance Tastiness | 00 | 0 0 | 00 | 00 | 00 | Main dish names are easy to understand O O O O | | | | | | |
| Salad Variety Appearance Tastiness | Excellent O O O | Very Good O O | Good O O O | Fair O O O | Poor O O | Readability (print size) of menu 0 0 0 0 | | | | | | |
| Vegetable Variety Appearance Tastiness | Excellent O O O | Very Good O O | Good O O O | Fair O O O | Poor O O | Would you recommend our food to your friends? O Yes O No On a weekly basis, how often do you eat our foods? | | | | | | |
| Dessert Variety Appearance Tastiness | Excellent O O O | Very Good O O O | Good O O O | Fair O O O | Poor O O O | O Less than once a weekO Once a weekO Twice a weekO 3 times a weekO 4 times a weekO 5 times a week | | | | | | |
| Breads | | | | | | How long have you received meals in our program? | | | | | | |
| & Rolls Variety Appearance Tastiness | Excellent O O O | Very Good O O | Good O O O | Fair O O O | Poor O O O | O Less than 1 year O 3-4 years O 5+ years | | | | | | |



Friendly Kitchen - Congregate

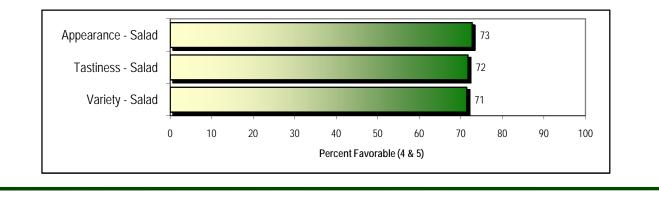
Number Surveyed: 376 2008

Customer Satisfaction Survey

Detailed Data - By Category Main Dish 2008 2007 2006 Very Good Excellent Good Fair Poor Favorable Favorable Favorable (% of 5s) (% of 4s) (% of 3s) (% of 2s) (% of 1s) (% 4s + 5s) (% 4s + 5s) (% 4s + 5s) 40 32 19 9 Variety 72 63 58 1 69 41 28 Appearance 65 58 23 8 1 Tastiness 69 62 54 41 29 20 9 2 Main Dish Average 70 63 56 41 29 21 9 1 Variety - Main Dish 72 Tastiness - Main Dish 69 Appearance - Main Dish 69 0 10 20 30 40 50 60 70 80 90 100 Percent Favorable (4 & 5)

Salad

| | 2008 Favorable (% 4s + 5s) | 2007 Favorable (% 4s + 5s) | 2006 Favorable (% 4s + 5s) | Excellent (% of 5s) | Very Good (% of 4s) | Good (% of 3s) | Fair (% of 2s) | Poor (% of 1s) |
|---------------|----------------------------------|----------------------------------|----------------------------------|------------------------|------------------------|-------------------|-------------------|-------------------|
| Variety | 71 | 63 | 54 | 38 | 34 | 19 | 9 | 1 |
| Appearance | 73 | 64 | 52 | 40 | 33 | 20 | 7 | 1 |
| Tastiness | 72 | 65 | 51 | 41 | 30 | 19 | 8 | 1 |
| Salad Average | 72 | 64 | 52 | 40 | 32 | 19 | 8 | 1 |





Friendly Kitchen - Congregate

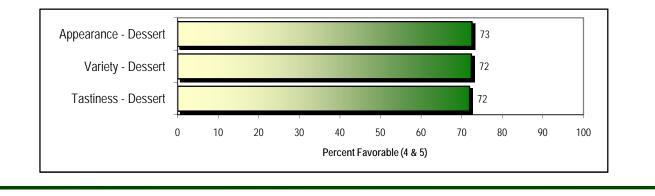
Number Surveyed: 376 2008

Customer Satisfaction Survey

Detailed Data - By Category Vegetable 2008 2007 2006 Very Good Excellent Good Fair Poor Favorable Favorable Favorable (% of 5s) (% of 4s) (% of 3s) (% of 2s) (% of 1s) (% 4s + 5s)(% 4s + 5s) (% 4s + 5s)21 72 60 53 36 36 7 Variety 1 72 65 51 39 33 20 7 Appearance 1 71 Tastiness 61 50 40 31 20 7 2 Vegetable Average 71 62 51 38 33 20 7 1 Variety - Vegetable 72 Appearance - Vegetable 72 Tastiness - Vegetable 71 0 10 20 30 40 50 60 70 80 90 100 Percent Favorable (4 & 5)

Dessert

| | 2008 Favorable (% 4s + 5s) | 2007 Favorable (% 4s + 5s) | 2006 Favorable (% 4s + 5s) | Excellent (% of 5s) | Very Good (% of 4s) | Good (% of 3s) | Fair (% of 2s) | Poor (% of 1s) |
|-----------------|----------------------------------|----------------------------------|----------------------------------|------------------------|------------------------|-------------------|-------------------|-------------------|
| Variety | 72 | 67 | 57 | 40 | 32 | 20 | 7 | 0 |
| Appearance | 73 | 68 | 55 | 42 | 31 | 20 | 7 | 0 |
| Tastiness | 72 | 69 | 54 | 44 | 28 | 21 | 7 | 0 |
| Dessert Average | 72 | 68 | 55 | 42 | 30 | 20 | 7 | 0 |





Number Surveyed: 376 2008

Detailed Data - By Category Bread & Rolls 2008 2007 2006 Excellent Very Good Good Fair Poor Favorable Favorable Favorable (% of 5s) (% of 4s) (% of 3s) (% of 2s) (% of 1s) (% 4s + 5s) (% 4s + 5s) (% 4s + 5s) 42 24 24 10 Variety 66 60 56 1 Appearance 67 66 53 42 25 24 9 0 Tastiness 69 65 51 46 22 22 9 0 Bread & Rolls Average 67 64 53 43 24 23 9 0 Tastiness - Breads & Rolls 69 Appearance - Breads & Rolls 67 Variety - Breads & Rolls 66 0 10 20 30 40 50 60 70 80 90 100 Percent Favorable (4 & 5)

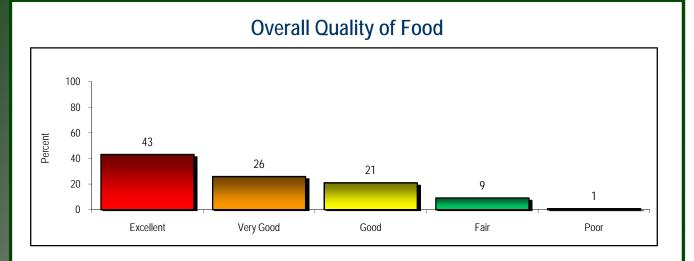
Overall Averages

| | 2008 Favorable (% 4s + 5s) | 2007 Favorable (% 4s + 5s) | 2006 Favorable (% 4s + 5s) | Excellent (% of 5s) | Very Good (% of 4s) | Good (% of 3s) | Fair (% of 2s) | Poor (% of 1s) |
|--------------------|----------------------------------|----------------------------------|----------------------------------|------------------------|------------------------|-------------------|-------------------|-------------------|
| Variety Average | 71 | 63 | 55 | 39 | 32 | 20 | 8 | 1 |
| Appearance Average | 70 | 6 5 | 54 | 41 | 30 | 21 | 8 | 1 |
| Tastiness Average | 71 | 64 | 52 | 43 | 28 | 20 | 8 | 1 |
| Overall Average | 71 | 64 | 54 | 41 | 30 | 21 | 8 | 1 |

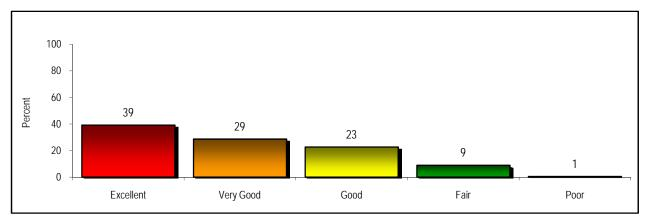


Friendly Kitchen - Congregate

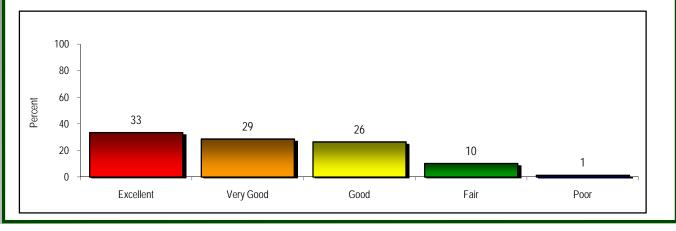
Number Surveyed: 376 2008



Main Dish Names are Easy to Understand



Readability (Print Size) of Menu

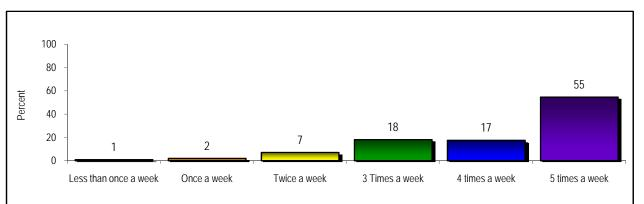




Number Surveyed: 376 2008



On a weekly basis, how often do you eat our foods?



How long have you received meals in our program?

