

Wellington Kitchen - Homebound 2008

Prepared for Compass Group North American Division by: Custom Survey Solutions Inc. 205 McLeod Street · P.O. Box 312 Big Timber, MT 59011 406-932-6565 · 406-932-5876 (Fax) www.customsurveys.biz



Wellington Kitchen - Homebound

Number Surveyed: 52 2008

Customer Satisfaction Survey

Questionnaire

| Senior Meal Customer Survey Marking Instructions: Use No. 2 pencil or blue or black ink pen only. Correct Mark: Incorrect Marks: | | | | 7 | performance in the following areas. Instructions: Fill in one oval to the right of the statement that best describes your satisfaction with the item. Thank you for your participation! Meal Site: | | | | | | |
|---|---------------------|-------------------|----------------|----------------|---|---|--|--|--|--|--|
| Main Dish | Excellent O | Very Good | Good | Fair O | Poor O | Overall quality Excellent Good Good Fair Pool of food O O O | | | | | |
| Appearance Tastiness | 0 | 0 | 0 | 0 | 0 | Main dish names are easy to understand 0 0 0 0 | | | | | |
| Salad Variety Appearance Tastiness | Excellent O O | Very Good O | Good O O | Fair O O | Poor O O | Readability (print size) of menu 0 0 0 0 C | | | | | |
| Vegetable Variety Appearance Tastiness | Excellent O O | Very Good O | Good O O | Fair O O | Poor O O | our food to your friends? O Yes O No On a weekly basis, how often do you eat our foods? | | | | | |
| Dessert Variety Appearance Tastiness | Excellent O O | Very Good O | Good O O | Fair O O | Poor O O | O Less than once a week O Twice a week O 4 times a week O 5 times a week | | | | | |
| Breads & Rolls Variety Appearance Tastiness | Excellent O O | Very Good O | Good O O | Fair O O | Poor O O | How long have you received meals in our program? O Less than 1 year O 3-4 years O 5+ years | | | | | |

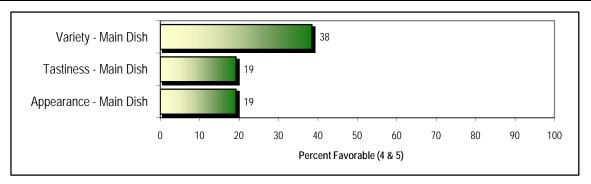


Number Surveyed: 52 2008

Detailed Data - By Category

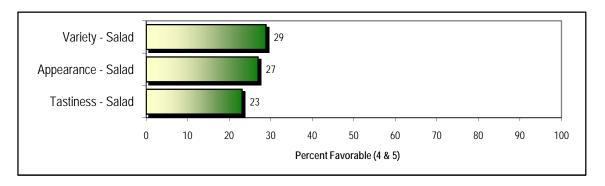
Main Dish

| | 2008 Favorable (% 4s + 5s) | 2007 Favorable (% 4s + 5s) | 2006 Favorable (% 4s + 5s) | Excellent (% of 5s) | Very Good (% of 4s) | Good (% of 3s) | Fair (% of 2s) | Poor (% of 1s) |
|-------------------|----------------------------------|----------------------------------|----------------------------------|------------------------|------------------------|-------------------|-------------------|-------------------|
| Variety | 38 | 52 | 66 | 4 | 35 | 52 | 10 | 0 |
| Appearance | 19 | 53 | 70 | 6 | 13 | 65 | 13 | 2 |
| Tastiness | 19 | 48 | 63 | 6 | 13 | 65 | 13 | 2 |
| Main Dish Average | 26 | 51 | 66 | 5 | 21 | 61 | 12 | 1 |



Salad

| | 2008 Favorable (% 4s + 5s) | 2007 Favorable (% 4s + 5s) | 2006 Favorable (% 4s + 5s) | Excellent (% of 5s) | Very Good (% of 4s) | Good (% of 3s) | Fair (% of 2s) | Poor (% of 1s) |
|---------------|----------------------------------|----------------------------------|----------------------------------|------------------------|------------------------|-------------------|-------------------|-------------------|
| Variety | 29 | 51 | 60 | 6 | 23 | 54 | 17 | 0 |
| Appearance | 27 | 52 | 62 | 6 | 21 | 60 | 13 | 0 |
| Tastiness | 23 | 51 | 60 | 6 | 17 | 62 | 15 | 0 |
| Salad Average | 26 | 51 | 61 | 6 | 21 | 58 | 15 | 0 |



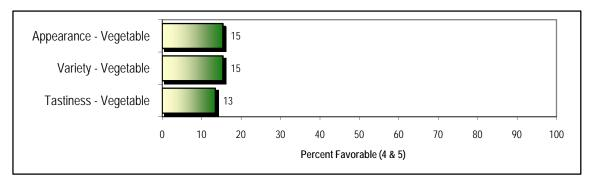


Number Surveyed: 52 2008

Detailed Data - By Category

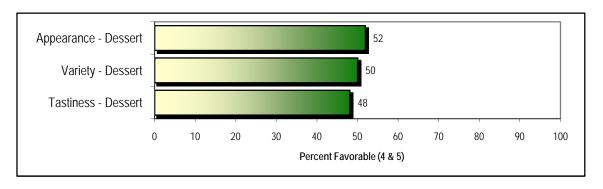
Vegetable

| | 2008 Favorable (% 4s + 5s) | 2007 Favorable (% 4s + 5s) | 2006 Favorable (% 4s + 5s) | Excellent (% of 5s) | Very Good (% of 4s) | Good (% of 3s) | Fair (% of 2s) | Poor (% of 1s) |
|-------------------|----------------------------------|----------------------------------|----------------------------------|------------------------|------------------------|-------------------|-------------------|-------------------|
| Variety | 15 | 47 | 65 | 6 | 10 | 62 | 23 | 0 |
| Appearance | 15 | 45 | 65 | 4 | 12 | 63 | 19 | 2 |
| Tastiness | 13 | 43 | 62 | 4 | 10 | 60 | 25 | 2 |
| Vegetable Average | 15 | 45 | 64 | 4 | 10 | 62 | 22 | 1 |



Dessert

| | 2008 Favorable (% 4s + 5s) | 2007 Favorable (% 4s + 5s) | 2006 Favorable (% 4s + 5s) | Excellent (% of 5s) | Very Good (% of 4s) | Good (% of 3s) | Fair (% of 2s) | Poor (% of 1s) |
|-----------------|----------------------------------|----------------------------------|----------------------------------|------------------------|------------------------|-------------------|-------------------|-------------------|
| Variety | 50 | 56 | 66 | 2 | 48 | 44 | 6 | 0 |
| Appearance | 52 | 58 | 65 | 4 | 48 | 44 | 4 | 0 |
| Tastiness | 48 | 55 | 65 | 2 | 46 | 48 | 4 | 0 |
| Dessert Average | 50 | 56 | 65 | 3 | 47 | 46 | 4 | 0 |



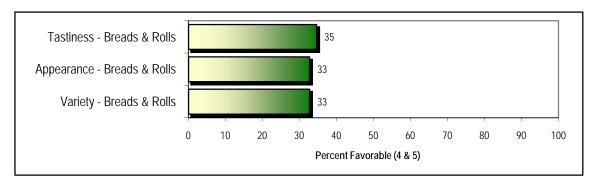


Number Surveyed: 52 2008

Detailed Data - By Category

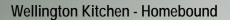
Bread & Rolls

| | 2008 Favorable (% 4s + 5s) | 2007 Favorable (% 4s + 5s) | 2006 Favorable (% 4s + 5s) | Excellent (% of 5s) | Very Good (% of 4s) | Good (% of 3s) | Fair (% of 2s) | Poor (% of 1s) |
|-----------------------|----------------------------------|----------------------------------|----------------------------------|------------------------|------------------------|-------------------|-------------------|-------------------|
| Variety | 33 | 45 | 62 | 4 | 29 | 63 | 4 | 0 |
| Appearance | 33 | 45 | 63 | 4 | 29 | 63 | 4 | 0 |
| Tastiness | 35 | 46 | 63 | 4 | 31 | 62 | 4 | 0 |
| Bread & Rolls Average | 33 | 45 | 63 | 4 | 29 | 63 | 4 | 0 |



Overall Averages

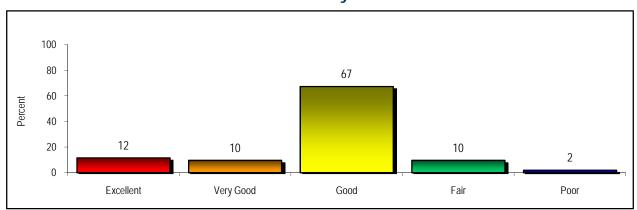
| | 2008 Favorable (% 4s + 5s) | 2007 Favorable (% 4s + 5s) | 2006 Favorable (% 4s + 5s) | Excellent (% of 5s) | Very Good (% of 4s) | Good (% of 3s) | Fair (% of 2s) | Poor (% of 1s) |
|--------------------|----------------------------------|----------------------------------|----------------------------------|------------------------|------------------------|-------------------|-------------------|-------------------|
| Variety Average | 33 | 50 | 64 | 4 | 29 | 55 | 12 | 0 |
| Appearance Average | 29 | 51 | 65 | 5 | 25 | 59 | 11 | 1 |
| Tastiness Average | 28 | 49 | 63 | 4 | 23 | 59 | 12 | 1 |
| Overall Average | 30 | 50 | 64 | 4 | 26 | 58 | 12 | 1 |



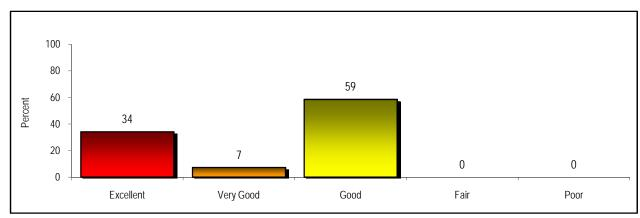


Number Surveyed: 52 2008

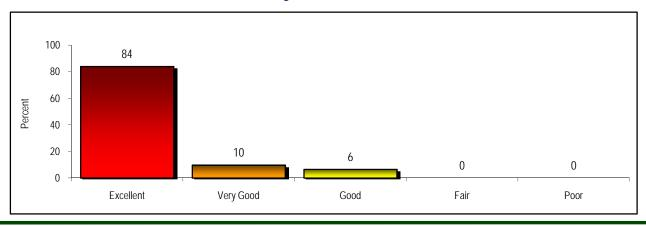
Overall Quality of Food



Main Dish Names are Easy to Understand



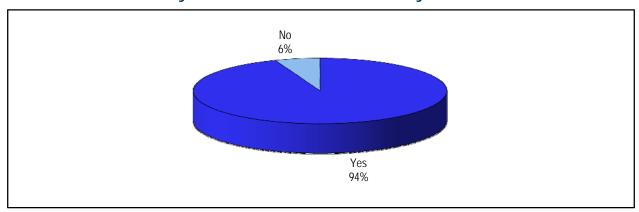
Readability (Print Size) of Menu



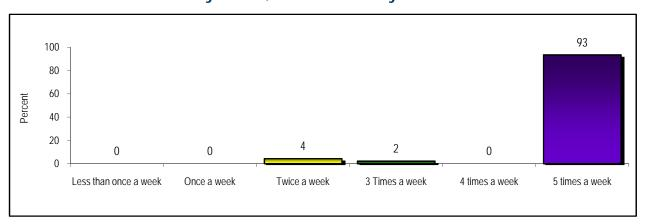


Number Surveyed: 52 2008

Would you recommend our food to your friends?



On a weekly basis, how often do you eat our foods?



How long have you received meals in our program?

